Macroscopic Observability of Spinorial Sign Changes under 2π Rotations

Joy Christian*

Wolfson College, University of Oxford, Oxford OX2 6UD, United Kingdom and Department of Materials, University of Oxford, Parks Road, Oxford OX1 3PH, United Kingdom

The question of observability of sign changes under 2π rotations is considered. It is shown that in certain circumstances there are observable consequences of such sign changes in classical physics. A macroscopic experiment is proposed which could in principle detect the 4π periodicity of rotations.

PACS numbers: 04.20.Gz, 04.20.Cv

I. INTRODUCTION

It is well known that the state of a rotating body in the physical space depends in general not only on its local configuration but also on its topological relation to the rest of the universe [1]. While the former feature of space is familiar from everyday life, the latter feature too can be demonstrated by a simple rope trick, or Dirac's belt trick [2][3]. What is less easy to establish, however, is whether there are observable effects of the latter relation-often referred to as "orientation-entanglement relation" [1]—in the macroscopic domain [3]. The purpose of the present paper is to describe a macroscopic experiment in which orientation-entanglement has observable consequences.

The appropriate operational question in this context is: Whether rotating bodies in the physical space respect 2π periodicity or 4π ? Consider, for example, a rock in an otherwise empty universe. If it is rotated by 2π radians about some axis, then there is no reason to doubt that it will return back to its original state with no discernible effects [3]. This, however, cannot be expected if there is at least one other object present in the universe [3]. The rock will then have to rotate by another 2π radians (i.e., a total of 4π radians) to return back to its original state relative to that other object, as proved by the twist in the belt in Dirac's belt trick [2]. The twist shows that what is an identity transformation for an isolated object is *not* an identity transformation for an object that is rotating relative to other objects [3]. We can quantify this loss of identity by adapting a spinor representation of rotations.

Let the configuration space of all possible rotations of the rock be represented by the set S^3 of unit quaternions (which, as we shall soon see, is a parallelized 3-sphere):

$$S^{3} := \left\{ \left. \mathbf{q}(\psi, \, \mathbf{a}) := \exp\left[\left. \boldsymbol{\beta}(\mathbf{a}) \, \frac{\psi}{2} \right] \right| \, || \, \mathbf{q}(\psi, \, \mathbf{a}) \, ||^{2} = 1 \right\},$$
(1)

where $\beta(\mathbf{a})$ is a bivector rotating about $\mathbf{a} \in \mathbb{R}^3$ with the rotation angle ψ in the range $0 \leq \psi < 4\pi$. Throughout this paper we shall follow the notations, conventions, and terminology of geometric algebra [4][5]. Accordingly, $\boldsymbol{\beta}(\mathbf{a}) \in S^2 \subset S^3$ can be parameterized by a unit vector $\mathbf{a} = a_1 \, \mathbf{e}_1 + a_2 \, \mathbf{e}_2 + a_3 \, \mathbf{e}_3 \in \mathbb{R}^3$ as

$$\beta(\mathbf{a}) := (I \cdot \mathbf{a})$$

= $a_1 (I \cdot \mathbf{e}_1) + a_2 (I \cdot \mathbf{e}_2) + a_3 (I \cdot \mathbf{e}_3)$
= $a_1 \mathbf{e}_2 \wedge \mathbf{e}_3 + a_2 \mathbf{e}_3 \wedge \mathbf{e}_1 + a_3 \mathbf{e}_1 \wedge \mathbf{e}_2$, (2)

with $\beta^2(\mathbf{a}) = -1$. Here the trivector $I := \mathbf{e}_1 \wedge \mathbf{e}_2 \wedge \mathbf{e}_3$ (which also squares to -1) represents a volume form of the physical space [4]. Each configuration of the rock can thus be represented by a quaternion of the form

$$\mathbf{q}(\psi, \mathbf{a}) = \cos\frac{\psi}{2} + \boldsymbol{\beta}(\mathbf{a})\sin\frac{\psi}{2},$$
 (3)

with ψ being its rotation angle from $\mathbf{q}(0, \mathbf{a}) = 1$. More significantly for our purposes, it is easy to check that $\mathbf{q}(\psi, \mathbf{a})$ respects the following rotational symmetries:

$$\mathbf{q}(\psi + 2\kappa\pi, \mathbf{a}) = -\mathbf{q}(\psi, \mathbf{a}) \text{ for } \kappa = 1, 3, 5, 7, \dots$$
 (4)

$$q(\psi + 4\kappa\pi, \mathbf{a}) = +q(\psi, \mathbf{a})$$
 for $\kappa = 0, 1, 2, 3, ...$ (5)

Thus $\mathbf{q}(\psi, \mathbf{a})$ correctly represents the state of a rock that returns to itself only after even multiples of a 2π rotation.

This is well and good as a mathematical representation of the orientation-entanglement [1], but can such changes in sign have observable consequences? The answer to this question turns out to be in the affirmative [6], provided the "rock" happens to be microscopic and can be treated quantum mechanically [7]. Despite the fact that physical quantities are quadratic in the wave function, Aharonov and Susskind were able to demonstrate that in certain circumstances sign changes of spinors under 2π rotations can lead to observable effects [6][7][8]. In particular, they were able to show that if fermions are coherently shared between two spatially isolated systems, then a relative rotation of 2π may be observable. They noted, however, that in classical physics relative as well as absolute $2\kappa\pi$ rotations are unobservable [6]. That is to say, in classical physics Eq. (4) has no observable consequences [3][8].

It turns out, however, that this last conclusion is not quite correct. In what follows we shall demonstrate that in certain circumstances Eq. (4) does lead to observable consequences in classical physics. This is not surprising when one recalls the gimbal-lock singularity encountered in some representations of rotations, such as Euler angles.

^{*}Electronic address: joy.christian@wolfson.ox.ac.uk

The singularity arises because the group SO(3) of proper rotations in the physical space happens to be a connected but not a simply-connected topological manifold [9][10].

To visualize this, imagine a solid ball of radius π . Let each point in this ball correspond to a rotation with the direction from the origin of the ball representing the axis of rotation and the distance from the origin representing the angle of rotation. Since rotations by $+\pi$ and $-\pi$ are the same, the antipodes of the surface of the ball must be identified with each other. The ball therefore does not represent rotations in a continuous manner. Antipodal points of the ball are considered equivalent even though they are far apart in the representation [9]. This lack of continuity is the source of the gimbal-lock singularity.

This singularity can be eliminated [10] by considering a second ball superimposed upon the first with coordinates that are a mirror image of the first. The two surfaces are then glued together so that a rotation by $+\pi$ on the one ball is connected to the corresponding rotation by $-\pi$ on the other. This object is then equivalent to S^3 in the same way that two discs glued together form S^2 . The topology is now represented by a simply-connected and continuous shape in four parameters, such as the set

$$\left\{\cos\frac{\psi}{2}, a_1\sin\frac{\psi}{2}, a_2\sin\frac{\psi}{2}, a_3\sin\frac{\psi}{2}\right\}$$
(6)

appearing in definition (3). The gimbal-lock singularity is eliminated in this representation because each rotation is now quantified, not only by axis and angle, but also by the relative orientation of the gimbal with respect to its surroundings. Thus removal of a gimbal-lock provides a striking manifestation of orientation-entanglement in classical physics. In what follows we shall demonstrate a similar macroscopic scenario, giving rise to observable consequences of Eq. (4) in classical physics.

To this end, recall that the set of all unit quaternions satisfying Eqs. (4) and (5) forms the group SU(2), which is homeomorphic to the simply-connected space S^3 [11]. This group is relevant in the macroscopic world when rotations of objects relative to other "fixed" objects are important. On the other hand, purely local observations of rotations seem to be insensitive to the sign changes of the quaternions constituting SU(2). In other words, the points $-\mathbf{q}(\psi, \mathbf{a})$ and $+\mathbf{q}(\psi, \mathbf{a})$ within SU(2) seem to represent one and the same rotation in the physical space \mathbb{R}^3 . The group SO(3) is therefore obtained by identifying each quaternion $-\mathbf{q}(\psi, \mathbf{a})$ with its antipode $+\mathbf{q}(\psi, \mathbf{a})$ within SU(2)—*i.e.*, by identifying the antipodal points of S^3 . The space that results from this identification is the real projective space, $\mathbb{R}P^3$, which is a connected but not a simply-connected manifold. Consequently, the geodesic distances $\mathscr{D}(\mathbf{a}, \mathbf{b})$ between two quaternions $\mathbf{q}(\psi_{\mathbf{a}}, \mathbf{a})$ and $\mathbf{q}(\psi_{\mathbf{b}}, \mathbf{b})$ representing two different rotations within \mathbb{R}^3 can be measurably different on the manifolds $SU(2) \sim S^3$ and $SO(3) \sim \mathbb{R}P^{3}$. These distances would thus provide a signature of spinorial sign changes between $\mathbf{q}(\psi_{\mathbf{a}}, \mathbf{a})$ and $\mathbf{q}(\psi_{\mathbf{b}}, \mathbf{b})$ within classical or macroscopic physics.

In the next two sections we therefore derive the relative geodesic distances on the manifolds SU(2) and SO(3). Then, in the subsequent section, we sketch a macroscopic experiment, which, if realized, would allow to distinguish the distances on SU(2) from those on SO(3) by observing correlations among a set of spin angular momenta. Then, in section V, we derive the correlation function from the first principles, before concluding the paper in section VI.

II. GEODESIC DISTANCE ON SU(2)

In this section the geometry of a parallelized 3-sphere will play an important role. To understand this geometry, consider the quadruple of real numbers defined in Eq. (6). These numbers may be used to define a three-dimensional surface embedded in \mathbb{R}^4 , homeomorphic to the 3-sphere of unit quaternions. This is possible because there exists a bi-continuous one-to-one correspondence between the parameter space (6) and the space of unit quaternions. These two spaces are thus topologically equivalent [11].

To see this, denote the points of the parameter space (6) by the tips of the unit vectors $\mathbf{Y}(\psi, \mathbf{a}) \in \mathbb{R}^4$ as

$$\mathbf{Y}(\psi, \mathbf{a}) := \left(\cos\frac{\psi}{2}\right) \mathbf{e}_0 + \left(a_1 \sin\frac{\psi}{2}\right) \mathbf{e}_1 \\ + \left(a_2 \sin\frac{\psi}{2}\right) \mathbf{e}_2 + \left(a_3 \sin\frac{\psi}{2}\right) \mathbf{e}_3, \quad (7)$$

where $Y_0^2 + Y_1^2 + Y_2^2 + Y_3^2 = 1$ because $a_1^2 + a_2^2 + a_3^2 = 1$. $\mathbf{Y}(\psi, \mathbf{a})$ thus sweeps the surface of a unit ball in \mathbb{R}^4 , and hence sweeps the points of a round 3-sphere of constant curvature and vanishing torsion. It can be transformed into a spinor $\mathbf{q}(\psi, \mathbf{a}) \in \mathbb{R}^4$ representing a point of a "flat" 3-sphere as follows:

$$\begin{pmatrix} q_0 \\ q_1 \\ q_2 \\ q_3 \end{pmatrix} = \begin{pmatrix} +\mathbf{e}_0 & 0 & 0 & 0 \\ 0 & +I & 0 & 0 \\ 0 & 0 & +I & 0 \\ 0 & 0 & 0 & +I \end{pmatrix} \begin{pmatrix} Y_0 \\ Y_1 \\ Y_2 \\ Y_3 \end{pmatrix}.$$
(8)

This operation transforms the vector

$$\mathbf{q}(\psi, \mathbf{a}) := \mathbf{q}_0 \, \mathbf{e}_0 + \mathbf{q}_1 \, \mathbf{e}_1 + \mathbf{q}_2 \, \mathbf{e}_2 + \mathbf{q}_3 \, \mathbf{e}_3 \in \mathbb{R}^4 \qquad (9)$$

into a unit quaternion:

$$\mathbf{q}(\psi, \mathbf{a}) = \cos \frac{\psi}{2} \ \mathbf{e}_0 \ \mathbf{e}_0 + a_1 \left(I \cdot \mathbf{e}_1 \right) \sin \frac{\psi}{2} \\ + a_2 \left(I \cdot \mathbf{e}_2 \right) \sin \frac{\psi}{2} + a_3 \left(I \cdot \mathbf{e}_3 \right) \sin \frac{\psi}{2} \\ = \cos \frac{\psi}{2} + a_1 \left(\mathbf{e}_2 \wedge \mathbf{e}_3 \right) \sin \frac{\psi}{2} \\ + a_2 \left(\mathbf{e}_3 \wedge \mathbf{e}_1 \right) \sin \frac{\psi}{2} + a_3 \left(\mathbf{e}_1 \wedge \mathbf{e}_2 \right) \sin \frac{\psi}{2} \\ = \cos \frac{\psi}{2} + \beta(\mathbf{a}) \sin \frac{\psi}{2} \\ = \exp \left[\beta(\mathbf{a}) \frac{\psi}{2} \right], \qquad (10)$$

where $\mathbf{q}(\psi, \mathbf{a}) \mathbf{q}^{\dagger}(\psi, \mathbf{a}) = ||\mathbf{q}(\psi, \mathbf{a})||^2 = 1$ since we have $\mathbf{e}_0 \mathbf{e}_0 = \mathbf{e}_0 \cdot \mathbf{e}_0 + \mathbf{e}_0 \wedge \mathbf{e}_0 = 1$ and $\boldsymbol{\beta}(\mathbf{a})\boldsymbol{\beta}^{\dagger}(\mathbf{a}) = 1$. As we shall see, $\mathbf{q}(\psi, \mathbf{a})$ represents a point of a 3-sphere that is "flat", but exhibits non-zero and constant torsion.

The reciprocal relationship between the 4-vector (7) and the spinor (10) can now be succinctly described as

$$Y_i = \gamma_{ij}^{\dagger} q_j$$
 and $q_i = \gamma_{ij} Y_j$, (11)

where

$$\gamma_{ij}^{\dagger} = \begin{pmatrix} +\mathbf{e}_0 & 0 & 0 & 0\\ 0 & -I & 0 & 0\\ 0 & 0 & -I & 0\\ 0 & 0 & 0 & -I \end{pmatrix}$$
(12)

and

$$\gamma_{ij} = \begin{pmatrix} +\mathbf{e}_0 & 0 & 0 & 0\\ 0 & +I & 0 & 0\\ 0 & 0 & +I & 0\\ 0 & 0 & 0 & +I \end{pmatrix}$$
(13)

with $\gamma_{ij}^{\dagger} \gamma_{ij} = \text{id.}$ The transformation-maps $Y_i = \gamma_{ij}^{\dagger} q_j$ and $q_i = \gamma_{ij} Y_j$ are thus smooth bijections $\mathbf{Y} : S_F^3 \to S_R^3$ and $\mathbf{q} : S_R^3 \to S_F^3$ mentioned above, with S_F^3 representing the flat 3-sphere and S_R^3 representing the round 3-sphere.

It is important to note here that the transformation of the 4-vectors $\mathbf{Y}(\psi, \mathbf{a})$ defined in (7) into the spinors $\mathbf{q}(\psi, \mathbf{a})$ defined in (10) induces dramatic differences in the geometry and topology of the 3-sphere. The round 3-sphere, charted by $\mathbf{Y}(\psi, \mathbf{a})$, is known to have constant curvature but vanishing torsion. This is the 3-sphere that appears in the Friedmann-Robertson-Walker solution of Einstein's field equations [12]. The flat 3-sphere, charted by $\mathbf{q}(\psi, \mathbf{a})$, on the other hand, has vanishing curvature but constant torsion. This is the 3-sphere that appears in the teleparallel gravity [13]. In other words, the 3-sphere constituted by quaternions is parallelized—by the very algebra of quaternions—to be *absolutely* flat [14][15].

To understand the topological difference between these two 3-spheres, let us bring out the round metric hidden in Eq. (7) by expressing the components of the vector **a** in the polar coordinates of an equatorial 2-sphere:

$$a_1 = \sin\theta \cos\phi, \qquad (14)$$

$$a_2 = \sin\theta \sin\phi, \qquad (15)$$

$$a_3 = \cos\theta. \tag{16}$$

In terms of these components the components of $\mathbf{Y}(\psi, \mathbf{a})$ take the form

$$Y_0 = \cos \chi \,, \tag{17}$$

$$Y_1 = \sin\chi\,\sin\theta\,\cos\phi\,,\tag{18}$$

$$Y_2 = \sin\chi\,\sin\theta\,\sin\phi\,,\tag{19}$$

$$Y_3 = \sin\chi \,\cos\theta\,. \tag{20}$$

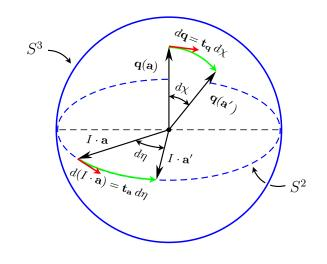


FIG. 1: The relation between the angles χ between $\mathbf{q}(\mathbf{a})$ and $\mathbf{q}(\mathbf{a}')$ and η between $I \cdot \mathbf{a}$ and $I \cdot \mathbf{a}'$ is non-linear in general.

where we have set $\psi/2 = \chi$ for convenience. Note that θ ranges from 0 to π , whereas χ and ϕ range from 0 to 2π . The corresponding line element can now be calculated from the differentials

$$dY_0 = -\sin\chi \, d\chi \,, \tag{21}$$

$$dY_1 = \cos\chi\sin\theta\cos\phi\,d\chi + \sin\chi\cos\theta\cos\phi\,d\theta$$

$$-\sin\chi\sin\theta\sin\phi\,d\phi\,,\qquad(22)$$

$$dY_2 = \cos\chi\sin\theta\sin\phi\,d\chi + \sin\chi\cos\theta\sin\phi\,d\theta$$

$$+ \sin\chi\sin\theta\cos\phi\,d\phi\,, \qquad (23)$$

$$dY_3 = \cos\chi\,\cos\theta\,d\chi - \sin\chi\,\sin\theta\,d\theta\,. \tag{24}$$

Moreover, from the normalization condition

$$Y_0^2 + Y_1^2 + Y_2^2 + Y_3^2 = 1^2 = 1$$
 (25)

we also have

$$2Y_0 dY_0 + 2Y_1 dY_1 + 2Y_2 dY_2 + 2Y_3 dY_3 = 0, \quad (26)$$

which allows us to express dY_0 in terms of dY_1 , dY_2 , and dY_3 . Then, in the hyper-spherical coordinates (χ , θ , ϕ), the line element on the 3-sphere works out to be

$$ds^{2} = g(d\mathbf{Y}, d\mathbf{Y}) = dY_{0}^{2} + dY_{1}^{2} + dY_{2}^{2} + dY_{3}^{2} = d\chi^{2} + \sin^{2}\chi \left[d\theta^{2} + \sin^{2}\theta \, d\phi^{2} \right].$$
(27)

This is the Friedmann-Robertson-Walker line element [1] representing a 3-sphere embedded in a four-dimensional Euclidean space, with constant curvature and vanishing torsion:

$$\mathscr{R}^{\alpha}_{\ \beta\,\gamma\,\delta} \neq 0 \qquad \text{but} \qquad \mathscr{T}^{\gamma}_{\alpha\,\beta} = 0.$$
 (28)

This metric, however, does not provide a single-valued coordinate chart over the entire 3-sphere [16]. In going from the north pole ($\chi = 0$) to the equator ($\chi = \pi/2$), the variable sin χ ranges from 0 to 1; however, in going from the equator to the south pole of the sphere ($\chi = \pi$), it runs backwards from 1 to 0. Thus the space S_R^3 is charted by the coordinates that are not single-valued in sin χ . This can be seen more clearly by setting sin $\chi = r$ and rewriting the line element (27) as

$$ds^{2} = \frac{dr^{2}}{1 - r^{2}} + r^{2} \left[d\theta^{2} + \sin^{2} \theta \, d\phi^{2} \right].$$
(29)

It is now easy to appreciated that there is a singularity in this metric at r = 1. This is of course the well known coordinate singularity which cannot be eliminated by a mere change of variables. It *can* be eliminated, however, by parallelizing or "flattening" the 3-sphere with respect to a set of quaternionic bases [15].

To understand this, let $T_{\mathbf{q}}S^3$ denote the tangent space to S^3 at the tip of the unit spinor $\mathbf{q} \in \mathbb{R}^4$, defined by

$$T_{\mathbf{q}}S^{3} := \Big\{ (\mathbf{q}, \mathbf{t}_{\mathbf{q}}) \ \Big| \ \mathbf{q}, \ \mathbf{t}_{\mathbf{q}} \in \mathbb{R}^{4}, \ ||\mathbf{q}|| = 1, \ \mathbf{q} \cdot \mathbf{t}_{\mathbf{q}}^{\dagger} = 0 \Big\},$$
(30)

where $\mathbf{q} \cdot \mathbf{t}_{\mathbf{q}}^{\dagger}$ represents the inner product between \mathbf{q} and $\mathbf{t}_{\mathbf{q}}^{\dagger}$ with $\mathbf{t}_{\mathbf{q}} := d\mathbf{q}/d\psi$. Then, denoting the tip of \mathbf{q} by $q = \mathbf{q} \cap S^3$, the tangent bundle of S^3 can be expressed as

$$\mathrm{T}S^3 := \bigcup_{q \in S^3} \{q\} \times T_{\mathbf{q}}S^3.$$
(31)

Now this tangent bundle happens to be *trivial*:

$$TS^3 \equiv S^3 \times \mathbb{R}^3. \tag{32}$$

The triviality of the bundle TS^3 means that the 3-sphere is *parallelizable* [14][15]. A *d*-dimensional manifold is said to be parallelizable if it admits *d* vector fields that are linearly-independent everywhere. On a 3-sphere we can always find three linearly-independent vector fields that are nowhere vanishing. These vector fields can then be used to define a basis of the tangent space at each of its points. Thus, a single coordinate chart can be defined on the 3-sphere that fixes each of its points uniquely.

The parallelizability of the 3-sphere, however, is not guaranteed for all of its representations, since there are more than one ways to embed one space into another. For example, one may consider embedding S^3 into \mathbb{R}^4 by means of the vector field $\mathbf{Y}(\chi, \theta, \phi)$ defined in Eq. (7), but as we saw above the resulting representation, namely S_R^3 , would not be a parallelized sphere [15]. Given three linearly-independent vector fields forming a basis of the tangent space at one point of S_R^3 , say at (χ, θ, ϕ) , it would not be possible to find three linearly-independent vector fields forming a basis of the tangent space at every other point of S_R^3 . This turns out to be possible, however, if we switch from the vector field $\mathbf{Y}(\chi, \theta, \phi)$ to the spinor field $\mathbf{q}(\chi, \theta, \phi)$ defined by Eq. (10) with the property (4). Suppose we are given a tangent space at the tip of a spinor $\mathbf{q}_0 = (1, 0, 0, 0) \in \mathbb{R}^4$, spanned by the basis

$$\{ \beta_1(\mathbf{q}_0), \ \beta_2(\mathbf{q}_0), \ \beta_3(\mathbf{q}_0) \} \\ \equiv \{ \mathbf{e}_2 \land \mathbf{e}_3, \ \mathbf{e}_3 \land \mathbf{e}_1, \ \mathbf{e}_1 \land \mathbf{e}_2 \}, \quad (33)$$

with the base bivectors

$$\beta_1(\mathbf{q}_0) = (0, 1, 0, 0), \qquad (34)$$

$$\beta_2(\mathbf{q}_0) = (0, 0, 1, 0), \tag{35}$$

and
$$\beta_3(\mathbf{q}_0) = (0, 0, 0, 1)$$
 (36)

satisfying the inner product

$$\langle \beta_{\mu}(\mathbf{q}_{0}), \beta_{\nu}^{\dagger}(\mathbf{q}_{0}) \rangle = \beta_{\mu}(\mathbf{q}_{0}) \cdot \beta_{\nu}^{\dagger}(\mathbf{q}_{0}) = \delta_{\mu\nu}, \qquad (37)$$

where μ , $\nu = 1, 2, 3$ and $\langle \beta_{\mu}, \beta_{\nu}^{\dagger} \rangle$ is defined by the map

$$\langle \cdot , \cdot \rangle : T_p S^3 \times T_p^* S^3 \to \mathbb{R},$$
 (38)

with $p = \mathbf{p} \cap S^3$ (here $T_p^* S^3$ is the cotangent space at p [15]). This basis would allow us to express any arbitrary tangent bivector at the tip of \mathbf{q}_0 as

$$I \cdot \mathbf{n} = n_1 \mathbf{e}_2 \wedge \mathbf{e}_3 + n_2 \mathbf{e}_3 \wedge \mathbf{e}_1 + n_3 \mathbf{e}_1 \wedge \mathbf{e}_2.$$
(39)

Then the tangent bases { $\beta_1(\mathbf{q}), \beta_2(\mathbf{q}), \beta_3(\mathbf{q})$ } at the tip of any $\mathbf{q} \in S^3$ can be found by taking a geometric product of the basis (33) with \mathbf{q} using the bivector subalgebra

$$(I \cdot \mathbf{e}_{\mu}) (I \cdot \mathbf{e}_{\nu}) = -\delta_{\mu\nu} - \epsilon_{\mu\nu\rho} (I \cdot \mathbf{e}_{\rho}) \qquad (40)$$

(with repeated Greek indices summed over), which gives

$$\beta_{1}(\mathbf{q}) = (\mathbf{e}_{2} \wedge \mathbf{e}_{3}) \mathbf{q}$$

= $-q_{1} + q_{0} (\mathbf{e}_{2} \wedge \mathbf{e}_{3}) + q_{3} (\mathbf{e}_{3} \wedge \mathbf{e}_{1}) - q_{2} (\mathbf{e}_{1} \wedge \mathbf{e}_{2})$
= $(-q_{1}, q_{0}, q_{3}, -q_{2}),$ (41)

$$\beta_2(\mathbf{q}) = (\mathbf{e}_3 \land \mathbf{e}_1) \mathbf{q}$$

= $-q_2 - q_3 (\mathbf{e}_2 \land \mathbf{e}_3) + q_0 (\mathbf{e}_3 \land \mathbf{e}_1) + q_1 (\mathbf{e}_1 \land \mathbf{e}_2)$

$$= (-q_2, -q_3, q_0, q_1),$$
(42)

$$\begin{aligned} \beta_{3}(\mathbf{q}) &= (\mathbf{e}_{1} \wedge \mathbf{e}_{2}) \,\mathbf{q} \\ &= -q_{3} + q_{2} \left(\mathbf{e}_{2} \wedge \mathbf{e}_{3}\right) - q_{1} \left(\mathbf{e}_{3} \wedge \mathbf{e}_{1}\right) + q_{0} \left(\mathbf{e}_{1} \wedge \mathbf{e}_{2}\right) \\ &= (-q_{3}, \ q_{2}, \ -q_{1}, \ q_{0}). \end{aligned}$$
(43)

It is easy to check that the bases { $\beta_1(\mathbf{q})$, $\beta_2(\mathbf{q})$, $\beta_3(\mathbf{q})$ } are indeed orthonormal for all \mathbf{q} with respect to the usual inner product in \mathbb{R}^4 , with each of the three basis elements $\beta_\mu(\mathbf{q})$ also being orthogonal to $\mathbf{q} = (q_0, q_1, q_2, q_3)$, and thus define a tangent space \mathbb{R}^3 at the tip of that \mathbf{q} . This procedure of finding orthonormal tangent bases at any point of S^3 can be repeated *ad infinitum*, providing a continuous field of absolutely parallel spinorial tangent vectors at every point of S^3 . That is, given the basis { $\beta_1(\mathbf{q})$, $\beta_2(\mathbf{q})$, $\beta_3(\mathbf{q})$ } of the tangent space $T_{\mathbf{q}}S^3$ at the tip of some spinor $\mathbf{q} \in \mathbb{R}^4$, the basis of the tangent space $T_{\mathbf{p}}S^3$ at the tip of any other spinor $\mathbf{p} \in \mathbb{R}^4$ can be found by computing

$$\{\beta_1(\mathbf{p}), \beta_2(\mathbf{p}), \beta_3(\mathbf{p})\} = \{\beta_1(\mathbf{q}) \mathbf{p}, \beta_2(\mathbf{q}) \mathbf{p}, \beta_3(\mathbf{q}) \mathbf{p}\},$$
(44)

and so on for *all* points of S^3 . This allows us to generate a continuous, orthonormality preserving translation of the tangent basis at **q** to tangent basis at **p**, for *all* pairs of spinors **q** and **p**. In other words, for every $\mathbf{p} \in S^3$ the set $\{\beta_1(\mathbf{p}), \beta_2(\mathbf{p}), \beta_3(\mathbf{p})\}$ is a basis of $T_{\mathbf{p}}S^3$. As a result, each point $\mathbf{p} \in S^3$ is characterized by a tangent spinor **q** of the form (10), representing a smooth flowing motion of that point, without any discontinuities, singularities, or fixed points hindering its coordinatization.

One immediate consequence of the above construction of orthonormal basis for the tangent space at each point $\mathbf{q} \in S^3$ is that it renders the metric tensor on S^3 "flat",

$$g(\beta_{\mu}(\mathbf{q}), \beta_{\nu}^{\dagger}(\mathbf{q})) = \beta_{\mu}(\mathbf{q}) \cdot \beta_{\nu}^{\dagger}(\mathbf{q}) = \delta_{\mu\nu}, \qquad (45)$$

extending the inner product (37) of the tangent basis at \mathbf{q}_0 to all points \mathbf{q} of S^3 . Consequently (and contrary to the misleading impressions given by the Figs. 1 and 2), the Riemann curvature tensor of S^3 vanishes identically,

$$\mathscr{R}^{\alpha}{}_{\beta\gamma\delta} = \partial_{\gamma}\Omega^{\alpha}_{\beta\delta} - \partial_{\delta}\Omega^{\alpha}_{\beta\gamma} + \Omega^{\alpha}_{\rho\gamma}\Omega^{\rho}_{\beta\delta} - \Omega^{\alpha}_{\rho\delta}\Omega^{\rho}_{\beta\gamma} = 0,$$
(46)

with respect to the a-symmetric connection

$$\Omega^{\gamma}_{\alpha\,\beta} = \Gamma^{\gamma}_{\alpha\,\beta} + \mathscr{T}^{\gamma}_{\alpha\,\beta}, \qquad (47)$$

where $\Gamma^{\gamma}_{\alpha\beta}$ is the symmetric Levi-Civita connection and $\mathscr{T}^{\gamma}_{\alpha\beta}$ is the totally anti-symmetric torsion tensor. This vanishing of the curvature tensor renders the resulting parallelism on S^3 absolute—*i.e.*, it guarantees the *path*independence of the parallel transport within S^3 . As a result, a parallel transport of arbitrary spinor (or tensor) within S^3 is simply a translation of that spinor within S^3 . In particular, the path $(\phi_o, \mathbf{a}_o) \to (\phi', \mathbf{a}') \to (\phi, \mathbf{a})$ shown in Fig. 2 is a path along which the quaternion $\mathbf{q}(\phi_o, \mathbf{a}_o)$ is translated, say, from $\mathbf{q}(\phi_o, \mathbf{a}_o) \in T_{(\phi_o, \mathbf{a}_o)}S^3$ to $\mathbf{q}(\phi, \mathbf{a}) \in T_{(\phi, \mathbf{a})}S^3$. For each path chosen for such a translation, say through the point (ϕ'', \mathbf{a}'') instead of the point (ϕ', \mathbf{a}') , the end result would be the same, namely the quaternion $\mathbf{q}(\phi, \mathbf{a})$ tangential to the point $(\phi, \mathbf{a}) \in S^3$. In other words, the end result would be *path-independent*, thanks to the vanishing of $\mathscr{R}^{\alpha}_{\beta \sim \delta}$.

However, since S^3 is not a Euclidean space [17], for the above path-independence to be possible the torsion within S^3 must necessarily be non-vanishing. In fact it is straightforward to verify that the torsion within S_F^3 is indeed non-zero and constant. For two arbitrary spinors $I \cdot \mathbf{a} = a_{\mu}\beta_{\mu}$ and $I \cdot \mathbf{b} = b_{\nu}\beta_{\nu}$ belonging to the tangent space $T_{\mathbf{p}}S^3$, the torsion tensor \mathscr{T} can be written as

$$\mathscr{T}(I \cdot \mathbf{a}, I \cdot \mathbf{b}) = a^{\mu} b^{\nu} \left\{ \nabla_{\beta_{\mu}} \beta_{\nu} - \nabla_{\beta_{\nu}} \beta_{\mu} - [\beta_{\mu}, \beta_{\nu}] \right\},$$
(48)

where the Lie bracket $[\cdot, \cdot]$ in the last term is the same as the commutator product bracket for bivectors. But since $\{\beta_1(\mathbf{p}), \beta_2(\mathbf{p}), \beta_3(\mathbf{p})\}$ defines a "frame field" at the tip of $\mathbf{p} \in \mathbb{R}^4$, each base bivector β_{μ} remains unchanged upon parallel transport relative to this frame field, giving

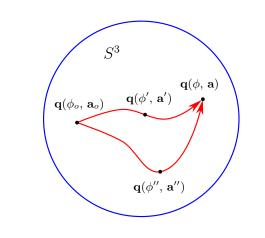


FIG. 2: Path-independence of parallel transports within S^3 .

 $\nabla_{\!\beta_{\mu}}\beta_{\nu} = 0 = \nabla_{\!\beta_{\nu}}\beta_{\mu}$. Consequently, the above expression of the torsion tensor simplifies to

$$\mathcal{T}(I \cdot \mathbf{a}, I \cdot \mathbf{b}) = -a_{\mu}b_{\nu} [\beta_{\mu}, \beta_{\nu}]$$

= - [(I \cdot \mathbf{a}), (I \cdot \mathbf{b})]
= I \cdot (\mathbf{a} \times \mathbf{b}) = \mathbf{a} \wedge \mathbf{b}. (49)

In other words, instead of (28), we now have vanishing curvature but non-vanishing torsion [18]:

$$\mathscr{R}^{\alpha}_{\ \beta\,\gamma\,\delta} = 0 \qquad \text{but} \qquad \mathscr{T}^{\gamma}_{\alpha\,\beta} \neq 0.$$
 (50)

This completes the transformation of the round 3-sphere S_R^3 of Eq. (27) into the flat 3-sphere S_F^3 of Eq. (45).

As noted above, for us the importance of parallelizing S^3 and the corresponding vanishing of its Riemann tensor lies in the availability of the orthonormality preserving continuous transport of the basis of $T_{\mathbf{p}}S^3$ to $T_{\mathbf{q}}S^3$ in a path-independent manner. This enables us to introduce the notion of parallelity of vectors tangent to S^3 at any two points p, q in S^3 in an absolute manner, thus allowing unambiguous distant comparison between the directions of tangent spinors at different points of S^3 . Consequently, if $\{a_{\mu} \ \beta_{\mu}(\mathbf{p})\}$ and $\{b_{\nu} \ \beta_{\nu}(\mathbf{q})\}$ are two bivectors belonging to two different tangent spaces $T_{\mathbf{p}}S^3$ and $T_{\mathbf{q}}S^3$ at two different points of S^3 , then their parallelity allows us to compute the inner product between them as follows:

$$\langle \{a_{\mu} \ \beta_{\mu}(\mathbf{p})\}, \ \{b_{\nu} \ \beta_{\nu}(\mathbf{q})\} \rangle = \langle \{a_{\mu} \ \beta_{\mu}(\mathbf{q})\}, \ \{b_{\nu} \ \beta_{\nu}(\mathbf{q})\} \rangle$$
$$= -\beta_{\mu}(\mathbf{q}) \cdot \beta_{\nu}^{\dagger}(\mathbf{q}) \ a_{\mu} \ b_{\nu}$$
$$= -\delta_{\mu\nu} \ a_{\mu} \ b_{\nu}$$
$$= -\cos \eta_{\mathbf{ab}}$$
$$= -\cos \frac{\psi_{\mathbf{ab}}}{2}, \qquad (51)$$

where $\psi_{\mathbf{ab}}$ is the amount of rotation required to align the bivector $\{a_{\mu} \beta_{\mu}(\mathbf{q})\}$ with the bivector $\{b_{\nu} \beta_{\nu}(\mathbf{q})\}$. Thus

the inner product on S^3 itself provides a unique distance measure between two rotations in the physical space with 4π periodicity (*i.e.*, spinorial sensitivity). More precisely,

$$\mathscr{D}(\mathbf{a}, \mathbf{b}) = -\cos \eta_{\mathbf{a}\mathbf{b}}$$

= a geodesic distance on $S^3 \sim SU(2)$, (52)

where η_{ab} is half of the rotation angle described above.

For the discussion in section V it is important to recall here that the basis { $\beta_1(\mathbf{p})$, $\beta_2(\mathbf{p})$, $\beta_3(\mathbf{p})$ } of $T_{\mathbf{p}}S^3$ at any point p of S^3 satisfies the anti-symmetric outer product

$$\frac{1}{2} \left[\beta_{\mu} \,,\, \beta_{\nu} \right] = - \epsilon_{\mu\nu\rho} \,\beta_{\rho} \,, \tag{53}$$

which, together with the symmetry of the inner product

$$\frac{1}{2} \left\{ \beta_{\mu} \,,\, \beta_{\nu} \right\} = -\delta_{\mu\nu} \,, \tag{54}$$

leads to the algebra

$$\beta_{\mu} \beta_{\nu} = -\delta_{\mu\nu} - \epsilon_{\mu\nu\rho} \beta_{\rho} \,. \tag{55}$$

This is of course the familiar bivector subalgebra of the Clifford algebra $Cl_{3,0}$ of the orthogonal directions in the physical space [4][18]. What may be less familiar is that this algebra also represents the local structure—*i.e.*, the tangent space structure—of a unit parallelized 3-sphere.

III. GEODESIC DISTANCE ON SO(3)

Our goal now is to obtain the geodesic distance on SO(3) by projecting the geodesic distance (52) from SU(2) onto SO(3) [19]. Physically this means considering only those rotations that are insensitive to orientationentanglement, or spinorial sign changes. Now, as we saw in the previous section, SU(2) is homeomorphic to a set of unit quaternions and can be embedded into the linear vector space \mathbb{R}^4 . A quaternion is thus a 4-vector within \mathbb{R}^4 , characterized by the ordered and graded basis

$$\{1, \mathbf{e}_2 \wedge \mathbf{e}_3, \mathbf{e}_3 \wedge \mathbf{e}_1, \mathbf{e}_1 \wedge \mathbf{e}_2\}.$$
(56)

There are, however, twice as many elements in the set S^3 of all unit quaternions than there are points in the configuration space SO(3) of all possible rotations in the physical space. This is because every pair of quaternions constituting the antipodal points of S^3 represent one and the same rotation in \mathbb{R}^3 . This can be readily confirmed by recalling how a quaternion and its antipode can rotate a bivector $\beta(\mathbf{a})$ about \mathbf{a} to, say, a bivector $\beta(\mathbf{a}')$ about \mathbf{a}' :

$$\boldsymbol{\beta}(\mathbf{a}') = (+\mathbf{q})\,\boldsymbol{\beta}(\mathbf{a})\,(+\mathbf{q})^{\dagger} = (-\mathbf{q})\,\boldsymbol{\beta}(\mathbf{a})\,(-\mathbf{q})^{\dagger}.$$
 (57)

Mathematically this equivalence is expressed by saying that S^3 —or more precisely the group SU(2)—represents a universal double covering of the rotation group SO(3) [11]. The configuration space of all possible rotations in the physical space is therefore obtained by identifying the antipodal points of S^3 —*i.e.*, by identifying every point $+\mathbf{q} \in S^3$ with its antipode $-\mathbf{q} \in S^3$. The space that results from this identification is a real projective space, \mathbb{RP}^3 , which is simply the set of all lines through the origin of \mathbb{R}^4 . There are thus precisely two preimages in S^3 , namely $+\mathbf{q}$ and $-\mathbf{q}$, corresponding to each rotation $R_{\mathbf{q}}$ in SO(3). As a result, S^3 is realized as a fiber bundle over \mathbb{RP}^3 with each fiber consisting of exactly two points:

$$S^3/\{-1, +1\} \approx \mathbb{RP}^3.$$
 (58)

In other words, $\mathbb{R}P^3$ is the quotient of S^3 by the map $\mathbf{q} \mapsto -\mathbf{q}$, which we shall denote by $\varphi: S^3 \to \mathbb{R}P^3$.

Although this quotient map renders the topologies of the spaces S^3 and \mathbb{RP}^3 quite distinct from one another (for example the space S^3 is simply-connected, whereas the space \mathbb{RP}^3 is connected but not simply-connected), it leaves their Lie algebra structure (*i.e.*, their tangent space structure) unaffected. Therefore it is usually not possible to distinguish the signatures of the spinorial group SU(2) from those of the tensorial group SO(3) by local measurements alone. In fact the space \mathbb{RP}^3 —being homeomorphic to a Lie group—is just as parallelizable as the space S^3 . In more familiar terms this means that it is impossible to tell by local observations alone whether a given object has undergone even number of 2π rotations prior to observation or odd number of 2π rotations [3].

We are, however, interested precisely in distinguishing the global properties of S^3 from those of $\mathbb{R}P^3$ by means of local, albeit relative measurements [8]. Fortunately, it turns out to be possible to distinguish and compare the geodesic distances on the spaces S^3 and $\mathbb{R}P^3$ induced by the Euclidean metric $\delta_{\mu\nu}$ of the parallelized S^3 . This is possible because, for any Lie group, such as SO(3), with a left-invariant metric coinciding at the identity with a left-invariant metric on its universal covering group, such as SU(2), the geodesics on the covering group are simply the horizontal lifts of the geodesics on that group [19]. In other words, we can induce a metric on the base space $\mathbb{R}P^3$ by projecting the Euclidean metric of the total space S^3 by means of the quotient map $\varphi: S^3 \to \mathbb{R}P^3$. This induced metric then provides a measure of the respective geodesic distances within the manifolds S^3 and $\mathbb{R}P^3$.

To deduce this metric, let us recall the definitions of the tangent space $T_{\mathbf{q}}S^3$ and the tangent bundle TS^3 from the previous section [cf. Eqs. (30) and (31)]. Under the map $\varphi: S^3 \to \mathbb{RP}^3$ the tangent bundle $T\mathbb{RP}^3$ is then the quotient of the tangent bundle TS^3 by the involution

$$(\mathbf{q}, \mathbf{t}_{\mathbf{q}}) \mapsto (-\mathbf{q}, -\mathbf{t}_{\mathbf{q}}).$$
 (59)

In other words, $(\mathbf{q}, \mathbf{t}_{\mathbf{q}}) \in T_{\mathbf{q}}S^3$ and $(-\mathbf{q}, -\mathbf{t}_{\mathbf{q}}) \in T_{-\mathbf{q}}S^3$ have the same image in the tangent space $T_{[\mathbf{q}]}\mathbb{R}\mathbb{P}^3$ under the derivative map $d\varphi: TS^3 \to T\mathbb{R}\mathbb{P}^3$, where $[\mathbf{q}] \in \mathbb{R}\mathbb{P}^3$ is a line through $\pm \mathbf{q}$ in \mathbb{R}^4 . Since the quotient map $\varphi(\mathbf{q})$ is a local diffeomorphism, its derivative map

$$d\varphi(\mathbf{q}): T_{\mathbf{q}}S^3 \to T_{[\mathbf{q}]}\mathbb{R}\mathrm{P}^3 \tag{60}$$

is an isomorphism for every $\mathbf{q} \in S^3$. Thus the tangent space $T_{[\mathbf{q}]}\mathbb{R}\mathbb{P}^3$ can be identified with the space of pairs:

$$\left\{ (\mathbf{q}, \, \mathbf{t}_{\mathbf{q}}), \, (-\mathbf{q}, \, -\mathbf{t}_{\mathbf{q}}) \middle| \, \mathbf{q}, \, \mathbf{t}_{\mathbf{q}} \in \mathbb{R}^4, \, ||\mathbf{q}|| = 1, \, \mathbf{q} \cdot \mathbf{t}_{\mathbf{q}}^{\dagger} = 0 \right\}.$$
(61)

One such pair is depicted in Fig. 3, with the spinor $+\mathbf{q}$ making an angle η with a reference spinor $+\mathbf{k}$. It is easy to see from this figure that at one point of S^3 we have the differential relation

$$d\mathbf{q} = \mathbf{t}_{\mathbf{q}} \, d\eta \,, \tag{62}$$

whereas at its antipodal point we have the differential relation

$$d\mathbf{q} = -\mathbf{t}_{\mathbf{q}} d(\pi - \eta) \,. \tag{63}$$

Identifying $\mathbf{t}_{\mathbf{q}}$ with $-\mathbf{t}_{\mathbf{q}}$ thus amounts to identifying $d\eta$ with $d(\pi - \eta)$:

$$d\eta = d(\pi - \eta). \tag{64}$$

This identification can be effected by the following change in the variable η :

$$\eta \mapsto \alpha = -\pi \cos \eta \,. \tag{65}$$

Consequently, the infinitesimal measure of distance on S^3 that projects down to $\mathbb{R}P^3$ under the quotient map $\varphi: S^3 \to \mathbb{R}P^3$ is

$$\pi \sin \eta \, d\eta \mapsto d\alpha \,, \tag{66}$$

where $d\alpha$ is the infinitesimal measure of distance on IRP³. Since $\sin(\pi - \eta) = \sin \eta$, it is easy to see that the pair

$$\{\pi \sin \eta \, d\eta, \ \pi \sin(\pi - \eta) \, d\eta\}$$
(67)

has the same image $d\alpha$ in $T_{[\mathbf{q}]}\mathbb{R}\mathbb{P}^3$. The corresponding finite interval $[0, \eta_{\mathbf{ab}}]$ then projects down to $\mathbb{R}\mathbb{P}^3$ as

$$\pi \int_0^{\eta_{\mathbf{a}\mathbf{b}}} \sin\eta \, d\eta \quad \longmapsto \int_0^{2\eta_{\mathbf{a}\mathbf{b}}} d\alpha \,, \tag{68}$$

where the factor of 2 appearing in the upper limit on the RHS reflects the universal double covering of \mathbb{RP}^3 by S^3 . These integrals can now be evaluated separately for the intervals $0 \leq \eta_{ab} \leq \pi$ and $\pi \leq \eta_{ab} \leq 2\pi$ to give

$$-\cos\eta_{\mathbf{ab}} \mapsto \begin{cases} -1 + \frac{2}{\pi}\eta_{\mathbf{ab}} & \text{if } 0 \le \eta_{\mathbf{ab}} \le \pi \\ +3 - \frac{2}{\pi}\eta_{\mathbf{ab}} & \text{if } \pi \le \eta_{\mathbf{ab}} \le 2\pi \,. \end{cases}$$
(69)

Thus the geodesic distance projected from the distance (52) in S^3 onto $\mathbb{R}P^3 \sim SO(3)$ is given by

$$\mathscr{D}(\mathbf{a}, \mathbf{b}) = \begin{cases} -1 + \frac{2}{\pi} \eta_{\mathbf{a}\mathbf{b}} & \text{if } 0 \le \eta_{\mathbf{a}\mathbf{b}} \le \pi \\ +3 - \frac{2}{\pi} \eta_{\mathbf{a}\mathbf{b}} & \text{if } \pi \le \eta_{\mathbf{a}\mathbf{b}} \le 2\pi \,, \end{cases}$$
(70)

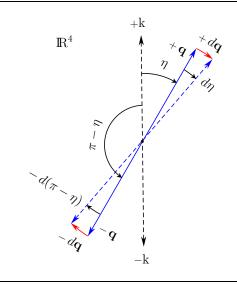


FIG. 3: Projecting the metric tensor from $T_{\mathbf{q}}S^3$ to $T_{[\mathbf{q}]}\mathbb{R}\mathbb{P}^3$.

where $\eta_{\mathbf{ab}}$ is half of the rotation angle ψ , just as in (52).

Needless to say, this measure of geodesic distance can also be obtained directly from the geometry of SO(3) itself [9][20]. Since it is a compact Lie group, SO(3) has a natural Riemannian metric—*i.e.*, an inner product on its tangent space T_p SO(3) at every point p [11]. At the identity of SO(3) this tangent space is isomorphic to the Lie algebra so(3) of skew-symmetric matrices of the form

$$\begin{pmatrix} 0 & -a_3 & +a_2 \\ +a_3 & 0 & -a_1 \\ -a_2 & +a_1 & 0 \end{pmatrix},$$
(71)

where $\mathbf{a} \in \mathbb{R}^3$. These elements of Lie algebra so(3) can be represented also by unit bivectors of the form $\boldsymbol{\xi}(\mathbf{a}) \in S^2$ satisfying the anti-symmetric outer product as before,

$$\frac{1}{2}\left[\xi_{\mu},\,\xi_{\nu}\right] = -\epsilon_{\mu\nu\rho}\,\xi_{\rho}\,,\qquad(72)$$

with the basis bivectors { $\xi_1(\mathbf{p}), \xi_2(\mathbf{p}), \xi_3(\mathbf{p})$ } spanning the tangent spaces at every point $p \in SO(3)$. These basis bivectors, however, respect a general symmetric product

$$\frac{1}{2} \{ \xi_{\mu} \,, \, \xi_{\nu} \} = -J_{\mu\nu} \,, \tag{73}$$

with the metric tensor J now providing a non-Euclidean inner product on SO(3):

$$\langle \xi_{\mu}, \xi_{\nu}^{\dagger} \rangle = J_{\mu}^{\ \rho} \beta_{\rho} \cdot \beta_{\nu}^{\dagger} = J_{\mu}^{\ \rho} \delta_{\rho\nu} = J_{\mu\nu} \,. \tag{74}$$

This metric can be verified by multiplying two matrices of the form (71), with the usual Euclidean inner product emerging as one-half of the trace of the product matrix. Physically J can be interpreted as a moment of inertia tensor of a freely rotating asymmetrical top [19]. For a spherically symmetrical top $J_{\mu\nu}$ reduces to $\delta_{\mu\nu}$ and the Euclidean inner product (45) is recovered [21]. In general the orientation of the top traces out a geodesic distance in SO(3) with respect to its inertia tensor J [19][22].

To calculate the length of this distance, recall that the inner product in the Riemannian structure provides an infinitesimal length on the tangent space so that the length of a curve can be obtained by integration along the curve [11]. Then the shortest path—*i.e.*, the geodesic distance—from the identity of SO(3) to another point can be obtained by means of the exponential map

$$\exp: T_e \operatorname{SO}(3) \approx so(3) \to \operatorname{SO}(3), \tag{75}$$

which maps the line $\boldsymbol{\xi}(\mathbf{a}) t_{\mathbf{a}}$ in the tangent space $T_e \operatorname{SO}(3)$ at the origin e of SO(3) onto the group SO(3) such that

$$\boldsymbol{\xi}(\mathbf{a}) \mapsto \exp\left\{\boldsymbol{\xi}(\mathbf{a})\right\} := \exp\left\{\boldsymbol{\xi}(\mathbf{a}) t_{\mathbf{a}}\right\} \Big|_{t_{\mathbf{a}}=1}, \quad (76)$$

where $\boldsymbol{\xi}(\mathbf{a}) \in so(3)$ with $\boldsymbol{\xi}(\mathbf{a})\boldsymbol{\xi}^{\dagger}(\mathbf{a}) = 1$, and

$$t_{\mathbf{a}} = \begin{cases} -1 + \frac{1}{\pi} \psi_{\mathbf{a}} & \text{if } 0 \le \psi_{\mathbf{a}} \le 2\pi \\ +3 - \frac{1}{\pi} \psi_{\mathbf{a}} & \text{if } 2\pi \le \psi_{\mathbf{a}} \le 4\pi \,. \end{cases}$$
(77)

Thus $t_{\mathbf{a}}$ takes values from the interval [-1, +1], with $\psi_{\mathbf{a}}$ being the angle of rotation as before. More importantly, $t_{\mathbf{a}}$ provides a measure of a geodesic distance between the identity of SO(3) and the element

$$\mathcal{R}_{\mathbf{a}} := \exp\left\{\boldsymbol{\xi}(\mathbf{a}) \, t_{\mathbf{a}}\right\} \in \mathrm{SO}(3) \,. \tag{78}$$

Therefore, we can use this exponential map to define a bi-invariant distance measure on SO(3) as

$$\mathscr{D}: \mathrm{SO}(3) \times \mathrm{SO}(3) \to \mathbb{R}$$
 (79)

such that

$$\mathscr{D}(\mathbf{a}, \mathbf{b}) = \left| \left| \log \left\{ \mathcal{R}_{\mathbf{a}} \, \mathcal{R}_{\mathbf{b}}^{\dagger} \right\} \right| \right|. \tag{80}$$

This distance measure calculates the amount of rotation required to bring $\mathcal{R}_{\mathbf{a}} \in \mathrm{SO}(3)$ to align with $\mathcal{R}_{\mathbf{b}} \in \mathrm{SO}(3)$ by finding $\mathcal{R}_{\mathbf{ab}} \in \mathrm{SO}(3)$ such that $\mathcal{R}_{\mathbf{a}} = \mathcal{R}_{\mathbf{ab}} \mathcal{R}_{\mathbf{b}}$, because then we have $\mathcal{R}_{\mathbf{ab}} = \mathcal{R}_{\mathbf{a}} \mathcal{R}_{\mathbf{b}}^{\dagger}$ since $\mathcal{R}_{\mathbf{b}} \mathcal{R}_{\mathbf{b}}^{\dagger} = 1$. Thus, in view of definition (76), we arrive at the following distance between $\mathcal{R}_{\mathbf{a}}$ and $\mathcal{R}_{\mathbf{b}}$ (see also Fig. 11 of Ref. [5]):

$$\mathscr{D}(\mathbf{a}, \mathbf{b}) = \begin{cases} -1 + \frac{1}{\pi} \psi_{\mathbf{a}\mathbf{b}} & \text{if } 0 \le \psi_{\mathbf{a}\mathbf{b}} \le 2\pi \\ +3 - \frac{1}{\pi} \psi_{\mathbf{a}\mathbf{b}} & \text{if } 2\pi \le \psi_{\mathbf{a}\mathbf{b}} \le 4\pi \,. \end{cases}$$
(81)

But since $\psi_{\mathbf{ab}} = 2 \eta_{\mathbf{ab}}$, this distance is equivalent to the one obtained in (70). In Fig. 4 both distance functions (52) and (70) are plotted as functions of the angle $\eta_{\mathbf{ab}}$.

Next, using the inner product (74) and the fact that orientations of a rotating body trace out a geodesic in SO(3) with respect to its inertia tensor, we can rewrite the above measure in terms of the metric tensor J as

$$- J_{\mu\nu} a_{\mu} b_{\nu} = \begin{cases} -1 + \frac{2}{\pi} \eta_{\mathbf{ab}} & \text{if } 0 \le \eta_{\mathbf{ab}} \le \pi \\ +3 - \frac{2}{\pi} \eta_{\mathbf{ab}} & \text{if } \pi \le \eta_{\mathbf{ab}} \le 2\pi, \end{cases}$$
(82)

with SO(3) counterpart of the inner product (51) being

$$\langle \{a_{\mu} \ \xi_{\mu}(\mathbf{p})\}, \ \{b_{\nu} \ \xi_{\nu}(\mathbf{q})\} \rangle = \langle \{a_{\mu} \ \xi_{\mu}(\mathbf{q})\}, \ \{b_{\nu} \ \xi_{\nu}(\mathbf{q})\} \rangle$$
$$= - \langle \ \xi_{\mu}(\mathbf{q}), \ \xi_{\nu}^{\dagger}(\mathbf{q}) \rangle \ a_{\mu} \ b_{\nu}$$
$$= - J_{\mu\nu} \ a_{\mu} \ b_{\nu} . \tag{83}$$

Consequently, using the algebraic identity

$$\xi_{\mu}\,\xi_{\nu}\,=\,\frac{1}{2}\,\{\,\xi_{\mu}\,,\,\xi_{\nu}\,\}\,+\,\frac{1}{2}\,[\,\xi_{\mu}\,,\,\xi_{\nu}\,] \tag{84}$$

and the equations (72) and (73), we arrive at the algebra

$$\xi_{\mu}\,\xi_{\nu}\,=\,-\,J_{\mu\nu}\,-\,\epsilon_{\mu\nu\rho}\,\xi_{\rho}\,.\tag{85}$$

This induced algebra is then the SO(3) counterpart of the algebra (55). Note that it coincides with the algebra (55) at the identity (*i.e.*, when $\psi_{\mathbf{ab}} = \pi$ and $\psi_{\mathbf{ab}} = 3\pi$).

IV. PROPOSED EXPERIMENT

We now sketch a classical experiment which could, in principle, distinguish the geodesic distance on SU(2) from that on SO(3), as calculated in the previous sections (cf. Fig. 4). It can be performed either in the outer space or in a terrestrial laboratory. In the latter case the effects of gravity and air resistance would complicate matters, but it may be possible to choose experimental parameters sufficiently carefully to compensate for such effects.

With this assumption, consider a "bomb" made out of a hollow toy ball of diameter, say, three centimeters. The thin hemispherical shells of uniform density that make up the ball are snapped together at their rims in such a manner that a slight increase in temperature would pop the ball open into its two constituents with considerable force. A small lump of density much greater than the density of the ball is attached on the inner surface of each shell at a random location, so that, when the ball pops open, not only would the two shells propagate with equal and opposite linear momenta orthogonal to their common plane, but would also rotate with equal and opposite spin momenta about a random axis in space. The volume of the attached lumps can be as small as a cubic millimeter, whereas their mass can be comparable to the mass of the ball. This will facilitate some 10^6 possible spin directions for the two shells, whose outer surfaces can be decorated with colors to make their rotations easily detectable.

Now consider a large ensemble of such balls, identical in every respect except for the relative locations of the two lumps (affixed randomly on the inner surface of each shell). The balls are then placed over a heater—one at a time—at the center of the experimental setup [23], with the common plane of their shells held perpendicular to the horizontal direction of the setup. Although initially at rest, a slight increase in temperature of each ball will eventually eject its two shells towards the observation stations, situated at a chosen distance in the mutually opposite directions. Instead of selecting the directions **a** and **b** for observing spin components, however, one or more contact-less rotational motion sensors-capable of determining the precise direction of rotation—are placed near each of the two stations, interfaced with a computer. These sensors will determine the exact direction of the spin angular momentum \mathbf{s}^k (or $-\mathbf{s}^k$) for each shell in a given explosion, without disturbing them otherwise, at a designated distance from the center. The interfaced computers can then record this data, in the form of a 3D map of all such directions.

Once the actual directions of the angular momenta for a large ensemble of shells on both sides are fully recorded, the two computers are instructed to randomly choose a pair of reference directions, say **a** for one station and **b** for the other station—from the two 3D maps of already existing data—and then calculate the corresponding pair of numbers $sign(\mathbf{s}^k \cdot \mathbf{a}) = \pm 1$ and $sign(-\mathbf{s}^k \cdot \mathbf{b}) = \pm 1$. The correlation function for the bomb fragments can then be calculated as

$$\mathcal{E}(\mathbf{a}, \mathbf{b}) = \lim_{n \gg 1} \left[\frac{1}{n} \sum_{k=1}^{n} \{ sign\left(+ \mathbf{s}^{k} \cdot \mathbf{a} \right) \} \{ sign\left(- \mathbf{s}^{k} \cdot \mathbf{b} \right) \} \right],$$
(86)

where n is the total number of experiments performed.

V. DISTINGUISHING $\mathscr{D}(\mathbf{a}, \mathbf{b})$ ON SU(2) FROM $\mathscr{D}(\mathbf{a}, \mathbf{b})$ ON SO(3) BY CALCULATING $\mathcal{E}(\mathbf{a}, \mathbf{b})$

The above prescription for $\mathcal{E}(\mathbf{a}, \mathbf{b})$ is how one would calculate these correlations in practice. Let us now derive them theoretically, for the two cases considered in the sections II and III. To this end, we first note the following definition of the orientation of a vector space [17][24]:

Definition V.1 An orientation of a finite dimensional vector space \mathcal{U}_d is an equivalence class of ordered basis, say $\{f_1, \ldots, f_d\}$, which determines the same orientation of \mathcal{U}_d as the basis $\{f'_1, \ldots, f'_d\}$ if $f'_i = \omega_{ij}f_j$ holds with $\det(\omega_{ij}) > 0$, and the opposite orientation of \mathcal{U}_d as the basis $\{f'_1, \ldots, f'_d\}$ if $f'_i = \omega_{ij}f_j$ holds with $\det(\omega_{ij}) < 0$.

Thus each positive dimensional real vector space has precisely two possible orientations, which we shall denote as $\lambda = +1$ or $\lambda = -1$. More generally an oriented smooth

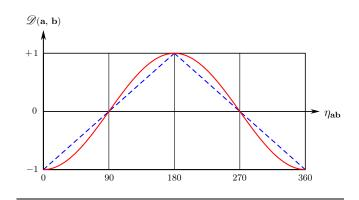


FIG. 4: Comparison of the geodesic distances on SU(2) and SO(3) as functions of half of the rotation angle ψ . The dashed lines depict the geodesic distances on SO(3), whereas the red curve depicts their horizontal lift to the covering group SU(2).

manifold such as S^3 consists of that manifold together with a choice of orientation for each of its tangent spaces.

It is important to note that orientation of a manifold is a *relative* concept [24]. In particular, the orientation of a tangent space \mathscr{U}_d of a manifold defined by the equivalence class of ordered basis such as $\{f_1, \ldots, f_d\}$ is meaningful only with respect to that defined by the equivalence class of ordered basis $\{f'_1, \ldots, f'_d\}$, and vice versa. To be sure, we can certainly orient a manifold absolutely by choosing a set of ordered bases for all of its tangent spaces, but the resulting manifold can be said to be left or right oriented only with respect of another such set of ordered basis.

Now the natural configuration space for the experiment considered above is a unit parallelized 3-sphere, which can be embedded in \mathbb{R}^4 with a choice of orientation, say $\lambda = \pm 1$. This choice of orientation can be identified with the initial state of the bomb fragments with respect to the orientation of the detector basis as follows. We first characterize the embedding space \mathbb{R}^4 by the graded basis

$$\{1, L_1(\lambda), L_2(\lambda), L_3(\lambda)\}, \qquad (87)$$

with $\lambda = \pm 1$ representing the two possible orientations of S^3 and the basis elements $L_{\mu}(\lambda)$ satisfying the algebra

$$L_{\mu}(\lambda) L_{\nu}(\lambda) = -g_{\mu\nu} - \epsilon_{\mu\nu\rho} L_{\rho}(\lambda).$$
(88)

As the notation suggests, we shall take the unit bivectors $\{a_{\mu} L_{\mu}(\lambda)\}$ to represent the spin angular momenta of the bomb fragments. These momenta can then be assumed to be detected by the detector bivectors, say $\{a_{\mu} D_{\mu}\}$, with the corresponding detector basis $\{1, D_1, D_2, D_3\}$ satisfying the algebra

$$D_{\mu} D_{\nu} = -g_{\mu\nu} - \epsilon_{\mu\nu\rho} D_{\rho} \tag{89}$$

and related to the spin basis $\{1, L_1(\lambda), L_2(\lambda), L_3(\lambda)\}$ as

$$\begin{pmatrix} 1\\ L_1(\lambda)\\ L_2(\lambda)\\ L_3(\lambda) \end{pmatrix} = \begin{pmatrix} 1 & 0 & 0 & 0\\ 0 & \lambda & 0 & 0\\ 0 & 0 & \lambda & 0\\ 0 & 0 & 0 & \lambda \end{pmatrix} \begin{pmatrix} 1\\ D_1\\ D_2\\ D_3 \end{pmatrix}.$$
(90)

Evidently, the determinant of this matrix works out to be $det(\omega_{ij}) = \lambda$. Since $\lambda^2 = +1$ and ω^2 is a 4×4 identity matrix, this relation can be more succinctly written as

$$L_{\mu}(\lambda) = \lambda D_{\mu} \text{ and } D_{\mu} = \lambda L_{\mu}(\lambda), \quad (91)$$

or equivalently as

$$\{1, L_1(\lambda), L_2(\lambda), L_3(\lambda)\} = \{1, \lambda D_1, \lambda D_2, \lambda D_3\}.$$
(92)

and

$$\{1, D_1, D_2, D_3\} = \{1, \lambda L_1(\lambda), \lambda L_2(\lambda), \lambda L_3(\lambda)\}.$$
(93)

These relations reiterate the fact that orientation of any manifold is a *relative* concept. In particular, orientation of S^3 defined by the spin basis $\{1, L_{\mu}(\lambda)\}$ is meaningful only with respect to that defined by the detector basis $\{1, D_{\mu}\}$ with the orientation $\lambda = +1$, and vice versa. Thus the spin basis are said to define the *same* orientation of S^3 as the detector basis if $L_{\mu}(\lambda = +1) = +D_{\mu}$, and the spin basis are said to define the *opposite* orientation of S^3 as the detector basis if $L_{\mu}(\lambda = -1) = -D_{\mu}$.

We are now in a position to identify the formal counterparts of the measurement variables $sign(\mathbf{s}^k \cdot \mathbf{a}) = \pm 1$ and $sign(-\mathbf{s}^k \cdot \mathbf{b}) = \pm 1$ defined in the previous section:

$$sign\left(+\mathbf{s}^{k}\cdot\mathbf{a}\right) \equiv \mathscr{A}(\mathbf{a},\,\lambda^{k}) = \left\{-a_{\mu}\,D_{\mu}\right\}\left\{a_{\nu}\,L_{\nu}(\lambda^{k})\right\}$$
$$= \begin{cases}+1 & \text{if } \lambda^{k} = +1\\-1 & \text{if } \lambda^{k} = -1\end{cases}$$
(94)

and

$$sign\left(-\mathbf{s}^{k}\cdot\mathbf{b}\right) \equiv \mathscr{B}(\mathbf{b},\,\lambda^{k}) = \left\{+b_{\mu}\,D_{\mu}\right\}\left\{b_{\nu}\,L_{\nu}(\lambda^{k})\right\}$$
$$= \begin{cases}-1 & \text{if } \lambda^{k} = +1\\+1 & \text{if } \lambda^{k} = -1,\end{cases}$$
(95)

where the relative orientation λ is now assumed to be a random variable, with 50/50 chance of being +1 or -1 at the moment of the bomb-explosion considered in the previous section. We shall assume that the orientation of S^3 defined by the detector basis { 1, D_{ν} } has been fixed before hand [18]. Thus the spin bivector { $a_{\mu} L_{\mu}(\lambda)$ } is a random bivector with its handedness determined *relative* to the detector bivector { $a_{\nu} D_{\nu}$ }, by the relation

$$\mathbf{L}(\mathbf{a},\,\lambda) \equiv \left\{ a_{\mu} \, L_{\mu}(\lambda) \right\} = \lambda \left\{ a_{\nu} \, D_{\nu} \right\} \equiv \lambda \, \mathbf{D}(\mathbf{a}). \tag{96}$$

Using this relation the spin detection events (94) and (95) follow at once from the algebras defined in (88) and (89).

It is important to note that the variables $\mathscr{A}(\mathbf{a}, \lambda)$ and $\mathscr{B}(\mathbf{b}, \lambda)$ defined in equations (94) and (95) are generated with *different* bivectorial scales of dispersion (or different standard deviations) for each measurement direction \mathbf{a} and \mathbf{b} . Consequently, in statistical terms these variables are raw scores, as opposed to standard scores [25]. Recall that a standard score, z, indicates how many standard deviations an observation or datum is above or below the mean. If x is a raw (or unnormalized) score and $\overline{\mathbf{x}}$ is its mean value, then the standard (or normalized) score, $\mathbf{z}(\mathbf{x})$, is defined by

$$z(x) = \frac{x - \overline{x}}{\sigma(x)}, \qquad (97)$$

where $\sigma(\mathbf{x})$ is the standard deviation of \mathbf{x} . A standard score thus represents the distance between a raw score and population mean in the units of standard deviation, and allows us to make comparisons of raw scores that come from very different sources [18][25]. In other words, the mean value of the standard score itself is always zero, with standard deviation unity. In terms of these concepts the correlation between raw scores \mathbf{x} and \mathbf{y} is defined as

$$\mathcal{E}(\mathbf{x}, \mathbf{y}) = \frac{\lim_{n \gg 1} \left[\frac{1}{n} \sum_{k=1}^{n} (\mathbf{x}^{k} - \overline{\mathbf{x}}) (\mathbf{y}^{k} - \overline{\mathbf{y}}) \right]}{\sigma(\mathbf{x}) \sigma(\mathbf{y})}$$
(98)

$$= \lim_{n \gg 1} \left[\frac{1}{n} \sum_{k=1}^{n} z(\mathbf{x}^{k}) z(\mathbf{y}^{k}) \right].$$
 (99)

It is vital to appreciate that covariance by itself—*i.e.*, the numerator of Eq. (98) by itself—does not provide the correct measure of association between the raw scores, not the least because it depends on different units and scales (or different scales of dispersion) that may have been used in the measurements of such scores. Therefore, to arrive at the correct measure of association between the raw scores one must either use Eq. (98), with the product of standard deviations in the denominator, or use covariance of the standardized variables, as in Eq. (99).

Now, as noted above, the random variables $\mathscr{A}(\mathbf{a}, \lambda)$ and $\mathscr{B}(\mathbf{b}, \lambda)$ are products of two factors—one random and another non-random. Within the variable $\mathscr{A}(\mathbf{a}, \lambda)$ the bivector $\mathbf{L}(\mathbf{a}, \lambda)$ is a random factor—a function of the orientation λ , whereas the bivector $-\mathbf{D}(\mathbf{a})$ is a nonrandom factor, independent of the orientation λ . Thus, as random variables, $\mathscr{A}(\mathbf{a}, \lambda)$ and $\mathscr{B}(\mathbf{b}, \lambda)$ are generated with different standard deviations—i.e., different sizes of the typical error. More specifically, $\mathscr{A}(\mathbf{a}, \lambda)$ is generated with the standard deviation $-\mathbf{D}(\mathbf{a})$, whereas $\mathscr{B}(\mathbf{b}, \lambda)$ is generated with the standard deviation $+ \mathbf{D}(\mathbf{b})$. These two deviations can be calculated as follows. Since errors in the linear relations propagate linearly, the standard deviation $\sigma(\mathcal{A})$ of $\mathcal{A}(\mathbf{a}, \lambda)$ is equal to $-\mathbf{D}(\mathbf{a})$ times the standard deviation of $\mathbf{L}(\mathbf{a}, \lambda)$ [which we shall denote as $\sigma(A) = \sigma(\mathbf{L}_{\mathbf{a}})$, whereas the standard deviation $\sigma(\mathscr{B})$ of $\mathscr{B}(\mathbf{b}, \lambda)$ is equal to $+\mathbf{D}(\mathbf{b})$ times the standard deviation

of $\mathbf{L}(\mathbf{b}, \lambda)$ [which we shall denote as $\sigma(B) = \sigma(\mathbf{L}_{\mathbf{b}})$]:

$$\sigma(\mathscr{A}) = -\mathbf{D}(\mathbf{a})\,\sigma(A)$$

and $\sigma(\mathscr{B}) = +\mathbf{D}(\mathbf{b})\,\sigma(B).$ (100)

But since the bivector $\mathbf{L}(\mathbf{a}, \lambda)$ is normalized to unity, and since its mean value $m(\mathbf{L}_{\mathbf{a}})$ vanishes on the account of λ being a fair coin, its standard deviation is easy to calculate, and it turns out to be equal to unity:

$$\sigma(A) = \sqrt{\frac{1}{n} \sum_{k=1}^{n} \left\| A(\mathbf{a}, \lambda^{k}) - \overline{A(\mathbf{a}, \lambda^{k})} \right\|^{2}}$$
$$= \sqrt{\frac{1}{n} \sum_{k=1}^{n} \left\| \mathbf{L}(\mathbf{a}, \lambda^{k}) - 0 \right\|^{2}} = 1, \quad (101)$$

where the last equality follows from the normalization of $\mathbf{L}(\mathbf{a}, \lambda)$. Similarly, we find that $\sigma(B)$ is also equal to 1. Consequently, the standard deviation of $\mathscr{A}(\mathbf{a}, \lambda) = \pm 1$ works out to be $-\mathbf{D}(\mathbf{a})$, and the standard deviation of $\mathscr{B}(\mathbf{b}, \lambda) = \pm 1$ works out to be $+\mathbf{D}(\mathbf{b})$. Putting these two results together, we arrive at the following standard scores corresponding to the raw scores \mathscr{A} and \mathscr{B} :

$$A(\mathbf{a}, \lambda) = \frac{\mathscr{A}(\mathbf{a}, \lambda) - \overline{\mathscr{A}(\mathbf{a}, \lambda)}}{\sigma(\mathscr{A})}$$
$$= \frac{-\mathbf{D}(\mathbf{a})\mathbf{L}(\mathbf{a}, \lambda) - 0}{-\mathbf{D}(\mathbf{a})} = \mathbf{L}(\mathbf{a}, \lambda) \qquad (102)$$

and

$$B(\mathbf{b}, \lambda) = \frac{\mathscr{B}(\mathbf{b}, \lambda) - \overline{\mathscr{B}(\mathbf{b}, \lambda)}}{\sigma(\mathscr{B})}$$
$$= \frac{+\mathbf{D}(\mathbf{b}) \mathbf{L}(\mathbf{b}, \lambda) - 0}{+\mathbf{D}(\mathbf{b})} = \mathbf{L}(\mathbf{b}, \lambda), \quad (103)$$

where we have used identities such as $-\mathbf{D}(\mathbf{a})\mathbf{D}(\mathbf{a}) = +1$. In the Appendix A below we shall derive the results (101), (102), and (103) in a much more systematic manner.

Now, since we have assumed that initially there was 50/50 chance between the right-handed and left-handed orientations of the 3-sphere (*i.e.*, equal chance between the initial states $\lambda = +1$ and $\lambda = -1$), the expectation values of the raw scores $\mathscr{A}(\mathbf{a}, \lambda)$ and $\mathscr{B}(\mathbf{b}, \lambda)$ vanish identically. On the other hand, as discussed above, the correlation between these raw scores can be obtained only by computing the covariance between the corresponding

standardized variables $A(\mathbf{a}, \lambda)$ and $B(\mathbf{b}, \lambda)$, which gives

$$\mathcal{E}(\mathbf{a}, \mathbf{b}) = \lim_{n \gg 1} \left[\frac{1}{n} \sum_{k=1}^{n} A(\mathbf{a}, \lambda^{k}) B(\mathbf{b}, \lambda^{k}) \right] \\ = \lim_{n \gg 1} \left[\frac{1}{n} \sum_{k=1}^{n} \left\{ a_{\mu} L_{\mu}(\lambda^{k}) \right\} \left\{ b_{\nu} L_{\nu}(\lambda^{k}) \right\} \right] \\ = -g_{\mu\nu} a_{\mu} b_{\nu} - \lim_{n \gg 1} \left[\frac{1}{n} \sum_{k=1}^{n} \left\{ \epsilon_{\mu\nu\rho} a_{\mu} b_{\nu} L_{\rho}(\lambda^{k}) \right\} \right] \\ = -g_{\mu\nu} a_{\mu} b_{\nu} - \lim_{n \gg 1} \left[\frac{1}{n} \sum_{k=1}^{n} \lambda^{k} \right] \left\{ \epsilon_{\mu\nu\rho} a_{\mu} b_{\nu} D_{\rho} \right\} \\ = -g_{\mu\nu} a_{\mu} b_{\nu} - 0, \qquad (104)$$

where we have used the algebra (88) and the relation (96). Consequently, as explained in the paragraph just below Eq. (99), when the raw scores $\mathscr{A} = \pm 1$ and $\mathscr{B} = \pm 1$ are compared, their product moment will inevitably yield

$$\mathcal{E}(\mathbf{a}, \mathbf{b}) = \lim_{n \gg 1} \left[\frac{1}{n} \sum_{k=1}^{n} \mathscr{A}(\mathbf{a}, \lambda^{k}) \mathscr{B}(\mathbf{b}, \lambda^{k}) \right]$$
$$= -g_{\mu\nu} a_{\mu} b_{\nu}, \qquad (105)$$

since the correlation between the raw scores \mathscr{A} and \mathscr{B} is equal to covariance between the standard scores A and B.

So far in this section we have put no restrictions on the metric tensor, which, in the normal coordinates centered at p would be of the form

$$g_{\mu\nu}(x) = \delta_{\mu\nu} - \frac{1}{3} \mathscr{R}_{\alpha\,\mu\,\nu\,\gamma} \, x^{\alpha} \, x^{\gamma} + O\left(|x|^3\right). \quad (106)$$

In other words, the algebra (88) we have used in the derivation of the correlation (105) is a general Clifford algebra, with no restrictions placed on the quadratic form $\langle \cdot, \cdot \rangle$ [26]. On the other hand, in the previous sections we saw that there are at least two possibilities for the metric tensor $g_{\mu\nu}$ corresponding to the two geometries of the rotation groups SU(2) and SO(3) (cf. Fig. 4):

$$- g_{\mu\nu} a_{\mu} b_{\nu} = -\delta_{\mu\nu} a_{\mu} b_{\nu} = -\cos\eta_{\mathbf{ab}}, \qquad (107)$$

which manifests sensitivity to spinorial sign changes, and

$$-g_{\mu\nu} a_{\mu} b_{\nu} = -J_{\mu\nu} a_{\mu} b_{\nu} = \begin{cases} -1 + \frac{2}{\pi} \eta_{\mathbf{ab}} & \text{if } 0 \le \eta_{\mathbf{ab}} \le \pi \\ +3 - \frac{2}{\pi} \eta_{\mathbf{ab}} & \text{if } \pi \le \eta_{\mathbf{ab}} \le 2\pi \end{cases}$$
(108)

which manifests insensitivity to spinorial sign changes. These two possibilities amount to identifying the spin basis $\{1, L_{\mu}(\lambda)\}$ either with the basis $\{1, \beta_{\mu}(\lambda)\}$ of $T_{\mathbf{q}}S^3$ defined in Eq. (55) or with the basis $\{1, \xi_{\mu}(\lambda)\}$ of $T_{[\mathbf{q}]}\mathbb{RP}^3$ defined in Eq. (85). The two metrics $\delta_{\mu\nu}$ and $J_{\mu\nu}$, respectively, are therefore measures of the geodesic distances on the manifolds S^3 and \mathbb{RP}^3 , as we discussed in the previous sections. Thus, the correlation $\mathcal{E}(\mathbf{a}, \mathbf{b})$ we derived in Eq. (104) can serve to distinguish the geodesic distances $\mathscr{D}(\mathbf{a}, \mathbf{b})$ on the groups SU(2) and SO(3).

VI. CONCLUSION

In their landmark textbook on gravitation Misner, Thorne, and Wheeler noted that there is something about the geometry of orientation that is not fully taken into account in the usual concept of orientation [1][2][3]. They noted that rotations in space by $0, \pm 4\pi, \pm 8\pi, \ldots$, leave all objects in their standard orientation-entanglement relation with their surroundings, whereas rotations by $\pm 2\pi, \pm 6\pi, \pm 10\pi, \ldots$, restore only their orientation but not their orientation-entanglement relation with their surroundings. The authors wondered whether there was a detectable difference in physics for the two inequivalent states of an object. Earlier Aharonov and Susskind had argued that there *is* a detectable difference for such states in quantum physics, but not classical physics, where both absolute and relative 2π rotations are undetectable [6].

In this paper we have argued that there is, in fact, a detectable difference between absolute and relative 2π rotations even in classical physics. In particular, we have demonstrated the observability of spinorial sign changes under 2π rotations in terms of geodesic distances on the group manifolds SU(2) and SO(3). Moreover, we have proposed a macroscopic experiment which could infer the 4π periodicity in principle [6]. The proposed experiment has the potential to transform our understanding of the relationship between classical and quantum physics [18].

Acknowledgments

I am grateful to Lucien Hardy for several months of correspondence which led to significant improvements in the contents and presentation of the Appendix below. I am also grateful to Martin Castell for his kind hospitality in the Materials Department of the University of Oxford. This work was funded by a grant from the Foundational Questions Institute (FQXi) Fund, a donor advised fund of the Silicon Valley Community Foundation on the basis of proposal FQXi-MGA-1215 to the Foundational Questions Institute. I thank Jurgen Theiss of Theiss Research (La Jolla, CA) for administering the grant on my behalf.

Appendix A: Error Propagation in S^3

In this appendix we spell out the statistical basis of the results (101), (102), and (103) in greater detail. To this end, let a probability density function $P(\mathbf{q}): S^3 \to [0, 1]$ of random quaternions over S^3 be defined as:

$$P(\mathbf{q}) = \frac{1}{\sqrt{2\pi ||\sigma(\mathbf{q})||^2}} \exp\left\{-\frac{||\mathbf{q} - m(\mathbf{q})||^2}{2 ||\sigma(\mathbf{q})||^2}\right\},$$
(A1)

where the square root of $\mathbf{q} = \mathbf{p} \mathbf{p}, \mathbf{p} \in S^3$, is defined as

$$\sqrt{\mathbf{q}} = \sqrt{\mathbf{p} \mathbf{p}} := \pm \mathbf{p}^{\dagger}(\mathbf{p} \mathbf{p}) = \pm (\mathbf{p}^{\dagger} \mathbf{p}) \mathbf{p} = \pm \mathbf{p}.$$
(A2)

It is a matter of indifference whether the distribution of $\mathbf{q} \in S^3$ so chosen happens to be normal or not. Here

$$\mathbf{q}^{k}(\psi, \mathbf{r}, \lambda) := \left\{ \lambda^{k} \cos \frac{\psi}{2} + \mathbf{L}(\mathbf{r}, \lambda^{k}) \sin \frac{\psi}{2} \right\}$$
(A3)

is an arbitrary quaternion within $S^3(\lambda)$ of the form

$$\mathbf{q} = \mathscr{A} + \mathbf{L} = \text{scalar} + \text{bivector}, \quad (A4)$$

with $0 \le \psi \le 4\pi$ being the double-covering rotation angle about **r**-axis. The mean value of $\mathbf{q}(\psi, \mathbf{r}, \lambda)$ is defined as

$$m(\mathbf{q}) = \frac{1}{n} \sum_{k=1}^{n} \mathbf{q}^{k}, \qquad (A5)$$

and the standard deviation of $\mathbf{q}(\psi, \mathbf{r}, \lambda)$ is defined as

$$\sigma[\mathbf{q}(\psi, \mathbf{r}, \lambda)] = \sqrt{\frac{1}{n} \sum_{k=1}^{n} \left\{ \mathbf{q}^{k}(\psi) - m(\mathbf{q}) \right\} \left\{ \mathbf{q}^{k}(2\pi - \psi) - m(\mathbf{q}) \right\}^{\dagger}}.$$
(A6)

Note that in this definition $\mathbf{q}(\psi)$ is coordinated by ψ to rotate from 0 to 2π , whereas the conjugate $\mathbf{q}^{\dagger}(2\pi - \psi)$ is coordinated by ψ to rotate from 2π to 0. Thus, for a given value of λ , both $\mathbf{q}(\psi)$ and $\mathbf{q}^{\dagger}(2\pi - \psi)$ represent the same sense of rotation about \mathbf{r} (either both represent clockwise rotations or both represent counterclockwise rotations). This is crucial for the calculation of standard deviation, for it is supposed to give the average rotational distance within S^3 from its mean, with the average being taken, not over rotational distances within a fixed orientation of S^3 , but over the changes in the orientation λ of S^3 itself. Note also that, according to the definition (A3), $\mathbf{q}(\psi)$ and its conjugate $\mathbf{q}^{\dagger}(\psi)$ satisfy the following relation:

$$\mathbf{q}^{\dagger}(2\pi - \psi) = -\mathbf{q}(\psi). \tag{A7}$$

Consequently, the standard deviation of both $\mathbf{q}^{\dagger}(2\pi - \psi)$ and $-\mathbf{q}(\psi)$ must necessarily give the same number:

$$\sigma[\mathbf{q}^{\dagger}(2\pi - \psi)] \equiv \sigma[-\mathbf{q}(\psi)].$$
 (A8)

It is easy to verify that definition (A6) for the standard deviation of $\mathbf{q}(\psi)$ does indeed satisfy this requirement, at least when $m(\mathbf{q}) = 0$. What is more, from Eq. (A7) we note that the quantity being averaged in the definition (A6) is essentially $-\mathbf{q}\mathbf{q}$. This quantity is insensitive to spinorial sign changes, such as $\mathbf{q} \to -\mathbf{q}$, but transforms into $-\mathbf{q}^{\dagger}\mathbf{q}^{\dagger}$ under orientation changes, such as $\lambda \to -\lambda$. By contrast, the quantity $-\mathbf{q}\mathbf{q}^{\dagger}$ would be insensitive to both spinorial sign changes as well as orientation changes. Thus $\sigma[\mathbf{q}(\lambda)]$, as defined in (A6), is designed to remain

sensitive to orientation changes for correctly computing its averaging function on $\mathbf{q}(\lambda)$ in the present context.

Now, in order to evaluate $\sigma(\mathscr{A})$ and $\sigma(\mathbf{L}_{\mathbf{a}})$, we rewrite the quaternion (A3) rotating about $\mathbf{r} = \mathbf{a}$ as a product

$$\mathbf{q}(\psi, \mathbf{a}, \lambda) = \mathbf{p}(\psi, \mathbf{a}) \mathbf{L}(\mathbf{a}, \lambda)$$
(A9)

of a non-random, non-pure quaternion

$$\mathbf{p}(\psi, \mathbf{a}) = \sin\left(\frac{\psi}{2}\right) - \mathbf{D}(\mathbf{a})\cos\left(\frac{\psi}{2}\right)$$
$$= \exp\left\{-\mathbf{D}(\mathbf{a})\left(\frac{\pi-\psi}{2}\right)\right\}$$
(A10)

and a random, unit bivector $\mathbf{L}(\mathbf{a}, \lambda)$ satisfying

$$\frac{1}{n}\sum_{k=1}^{n} \mathbf{L}(\mathbf{a},\,\lambda^{k})\,\mathbf{L}^{\dagger}(\mathbf{a},\,\lambda^{k}) = 1.$$
 (A11)

Note that $\mathbf{p}(\psi, \mathbf{a})$ reduces to the unit bivector $\pm \mathbf{D}(\mathbf{a})$ for rotation angles $\psi = 0$, $\psi = 2\pi$, and $\psi = 4\pi$. Moreover, using the relations $\mathbf{L}(\mathbf{a}, \lambda) = \lambda \mathbf{D}(\mathbf{a})$ and $\mathbf{D}^2(\mathbf{a}) = -1$ it can be easily checked that the product in (A9) is indeed equivalent to the quaternion defined in (A3) for $\mathbf{r} = \mathbf{a}$. It is also easy to check that the non-random quaternion $\mathbf{p}(\psi, \mathbf{a})$ satisfies the following relation with its conjugate:

$$\mathbf{p}^{\dagger}(2\pi - \psi, \mathbf{a}) = \mathbf{p}(\psi, \mathbf{a}).$$
 (A12)

Consequently we have

$$\mathbf{q}^{\dagger}(2\pi - \psi, \mathbf{a}, \lambda) = \{\mathbf{p}(2\pi - \psi, \mathbf{a}) \mathbf{L}(\mathbf{a}, \lambda)\}^{\dagger}$$
$$= \mathbf{L}^{\dagger}(\mathbf{a}, \lambda) \mathbf{p}^{\dagger}(2\pi - \psi, \mathbf{a})$$
$$= \mathbf{L}^{\dagger}(\mathbf{a}, \lambda) \mathbf{p}(\psi, \mathbf{a}).$$
(A13)

Thus, substituting for $\mathbf{q}(\psi, \mathbf{a}, \lambda)$ and $\mathbf{q}^{\dagger}(2\pi - \psi, \mathbf{a}, \lambda)$ from Eqs. (A9) and (A13) into Eq. (A6), together with

$$m(\mathbf{q}_{\mathbf{a}}) = \frac{1}{n} \sum_{k=1}^{n} \mathbf{q}_{\mathbf{a}}^{k} = \mathbf{p}(\psi, \mathbf{a}) \left\{ \frac{1}{n} \sum_{k=1}^{n} \mathbf{L}(\mathbf{a}, \lambda^{k}) \right\}$$
$$= \mathbf{p}(\psi, \mathbf{a}) \left\{ \frac{1}{n} \sum_{k=1}^{n} \lambda^{k} \right\} \mathbf{D}(\mathbf{a})$$
$$= 0, \qquad (A14)$$

we have

$$\sigma[\mathbf{q}(\psi, \mathbf{a}, \lambda)] = \sqrt{\frac{1}{n} \sum_{k=1}^{n} \left\{ \mathbf{p}(\psi, \mathbf{a}) \mathbf{L}(\mathbf{a}, \lambda^{k}) \right\} \left\{ \mathbf{L}^{\dagger}(\mathbf{a}, \lambda^{k}) \mathbf{p}(\psi, \mathbf{a}) \right\}} = \sqrt{\mathbf{p}(\psi, \mathbf{a}) \left\{ \frac{1}{n} \sum_{k=1}^{n} \mathbf{L}(\mathbf{a}, \lambda^{k}) \mathbf{L}^{\dagger}(\mathbf{a}, \lambda^{k}) \right\} \mathbf{p}(\psi, \mathbf{a})} = \sqrt{\mathbf{p}(\psi, \mathbf{a}) \mathbf{p}(\psi, \mathbf{a})} = \pm \mathbf{p}(\psi, \mathbf{a}).$$
(A15)

Here we have used the normalization of $\mathbf{L}(\mathbf{a}, \lambda)$ as in (A11), and the last equality follows from definition (A2). It can also be deduced from the polar form of the product

$$\mathbf{p}(\psi, \mathbf{a}) \mathbf{p}(\psi, \mathbf{a}) = \cos(\pi - \psi) - \mathbf{D}(\mathbf{a}) \sin(\pi - \psi)$$
$$= \exp\{-\mathbf{D}(\mathbf{a}) (\pi - \psi)\}.$$
(A16)

The result for the standard deviation we have arrived at, namely

$$\sigma[\mathbf{q}(\psi, \mathbf{a}, \lambda)] = \pm \mathbf{p}(\psi, \mathbf{a}), \qquad (A17)$$

is valid for all possible rotation angles ψ between the detector bivector $-\mathbf{D}(\mathbf{a})$ and the spin bivector $\mathbf{L}(\mathbf{a}, \lambda)$. For the special cases when $\psi = 0, \pi, 2\pi, 3\pi$, and 4π , it reduces to the following set of standard deviations:

$$\sigma[\mathbf{q}(\psi = 0, \mathbf{a}, \lambda)] = \sigma(\mathscr{A}) = \pm \mathbf{D}(\mathbf{a})$$

$$\sigma[\mathbf{q}(\psi = \pi, \mathbf{a}, \lambda)] = \sigma(\mathbf{L}_{\mathbf{a}}) = \pm 1$$

$$\sigma[\mathbf{q}(\psi = 2\pi, \mathbf{a}, \lambda)] = \sigma(\mathscr{A}) = \pm \mathbf{D}(\mathbf{a})$$

$$\sigma[\mathbf{q}(\psi = 3\pi, \mathbf{a}, \lambda)] = \sigma(\mathbf{L}_{\mathbf{a}}) = \pm 1$$

and
$$\sigma[\mathbf{q}(\psi = 4\pi, \mathbf{a}, \lambda)] = \sigma(\mathscr{A}) = \pm \mathbf{D}(\mathbf{a}).$$
 (A18)

To understand the physical significance of these results, let us first consider the special case when $\psi = \pi$. Then

$$\mathbf{q}(\psi = \pi, \, \mathbf{a}, \, \lambda) = + \mathbf{L}(\mathbf{a}, \, \lambda) \,, \tag{A19}$$

which can be seen as such from the definition (A3) above. Similarly, for the conjugate of $\mathbf{q}(\psi = \pi, \mathbf{a}, \lambda)$ we have

$$\mathbf{q}^{\dagger}(\psi = \pi, \mathbf{a}, \lambda) = -\mathbf{L}(\mathbf{a}, \lambda) = +\mathbf{L}^{\dagger}(\mathbf{a}, \lambda).$$
 (A20)

Moreover, we have $m(\mathbf{L}_{\mathbf{a}}) = 0$, since $\mathbf{L}(\mathbf{a}, \lambda) = +\lambda \mathbf{D}(\mathbf{a})$ with $\lambda = \pm 1$ being a fair coin. Substituting these results into definition (A6)—together with $\psi = \pi$ —we arrive at

$$\sigma(\mathbf{L}_{\mathbf{a}}) = \sqrt{\frac{1}{n} \sum_{k=1}^{n} \mathbf{L}(\mathbf{a}, \lambda^{k}) \mathbf{L}^{\dagger}(\mathbf{a}, \lambda^{k})} = \pm 1, \quad (A21)$$

since $\mathbf{L}(\mathbf{a}, \lambda) \mathbf{L}^{\dagger}(\mathbf{a}, \lambda) = 1$. Similarly, we can consider the case when $\psi = 3\pi$ and again arrive at $\sigma(\mathbf{L}_{\mathbf{a}}) = \pm 1$.

Next, we consider the three remaining special cases, namely $\psi = 0, 2\pi$, or 4π . These cases correspond to the measurement results, as defined, for example, in Eq. (94). To confirm this, recall that a measurement result such as $\mathscr{A}(\mathbf{a}, \lambda) = \pm 1$ is a limiting case of the quaternion (A3):

$$\mathcal{A}(\mathbf{a}, \lambda) = \lim_{\mathbf{a}' \to \mathbf{a}} \mathcal{A}(\mathbf{a}, \mathbf{a}', \lambda)$$

$$= \lim_{\mathbf{a}' \to \mathbf{a}} \{ -\mathbf{D}(\mathbf{a}) \mathbf{L}(\mathbf{a}', \lambda) \}$$

$$= \lim_{\mathbf{a}' \to \mathbf{a}} \{ (-I \cdot \mathbf{a})(\lambda I \cdot \mathbf{a}') \}$$

$$= \lim_{\mathbf{a}' \to \mathbf{a}} \{ \lambda \mathbf{a} \cdot \mathbf{a}' + \lambda I \cdot (\mathbf{a} \times \mathbf{a}') \}$$

$$= \lim_{\mathbf{a}' \to \mathbf{a}} \{ \lambda \cos \frac{\psi}{2} + \mathbf{L}(\mathbf{c}, \lambda) \sin \frac{\psi}{2} \}$$

$$= \lim_{\mathbf{a}' \to \mathbf{a}} \{ \mathbf{q}(\psi, \mathbf{c}, \lambda) \}, \qquad (A22)$$

where $\psi = 2 \eta_{\mathbf{a}\mathbf{a}'}$ is the rotation angle about the axis $\mathbf{c} := \mathbf{a} \times \mathbf{a}' / |\mathbf{a} \times \mathbf{a}'|$, and $\eta_{\mathbf{a}\mathbf{a}'}$ is the angle between \mathbf{a} and \mathbf{a}' . If we now rotate the bivector $\mathbf{L}(\mathbf{c}, \lambda)$ to $\mathbf{L}(\mathbf{a}, \lambda)$ as

$$\mathbf{D}(\mathbf{r}) \mathbf{L}(\mathbf{c}, \lambda) \mathbf{D}^{\dagger}(\mathbf{r}) = \mathbf{L}(\mathbf{a}, \lambda)$$
(A23)

using some $\mathbf{D}(\mathbf{r})$, and multiply Eq. (A22) from the left by $\mathbf{D}(\mathbf{r})$ and from the right by $\mathbf{D}^{\dagger}(\mathbf{r})$, then we arrive at

$$\mathscr{A}(\mathbf{a}, \lambda) = \lim_{\mathbf{a}' \to \mathbf{a}} \left\{ \mathbf{D}(\mathbf{r}) \, \mathbf{q}(\psi, \, \mathbf{c}, \lambda) \, \mathbf{D}^{\dagger}(\mathbf{r}) \right\}$$
$$= \lim_{\psi \to 2\kappa\pi} \left\{ \lambda \cos \frac{\psi}{2} + \mathbf{L}(\mathbf{a}, \lambda) \sin \frac{\psi}{2} \right\}$$
$$= \lim_{\psi \to 2\kappa\pi} \left\{ \mathbf{q}(\psi, \, \mathbf{a}, \lambda) \right\}$$
$$= \lim_{\psi \to 2\kappa\pi} \left\{ \mathbf{p}(\psi, \, \mathbf{a}) \, \mathbf{L}(\mathbf{a}, \lambda) \right\}, \qquad (A24)$$

where $\mathbf{p}(\psi, \mathbf{a})$ is defined in Eq. (A10). The limit $\mathbf{a}' \to \mathbf{a}$ is thus physically equivalent to the limit $\psi \to 2\kappa\pi$ for $\kappa = 0, 1, \text{ or } 2$. We therefore have the following relation between $\mathscr{A}(\mathbf{a}, \lambda)$ and $\mathbf{q}(\psi, \mathbf{a}, \lambda)$:

$$\mathbf{q}(\psi = 2\kappa\pi, \mathbf{a}, \lambda) = \pm \mathbf{D}(\mathbf{a}) \mathbf{L}(\mathbf{a}, \lambda)$$
$$= \pm \mathscr{A}(\mathbf{a}, \lambda), \qquad (A25)$$

and similarly between $\mathscr{A}^{\dagger}(\mathbf{a}, \lambda)$ and $\mathbf{q}^{\dagger}(\psi, \mathbf{a}, \lambda)$:

$$\mathbf{q}^{\dagger}(\psi = 2\kappa\pi, \, \mathbf{a}, \, \lambda) = \left\{ \pm \mathbf{D}(\mathbf{a}) \, \mathbf{L}(\mathbf{a}, \, \lambda) \right\}^{\dagger} \\ = \pm \mathscr{A}^{\dagger}(\mathbf{a}, \, \lambda) \,. \tag{A26}$$

For example, for $\psi = 0$ the definition (A3) leads to

$$\mathbf{q}(\psi = 0, \mathbf{a}, \lambda) = -\mathbf{D}(\mathbf{a}) \mathbf{L}(\mathbf{a}, \lambda) = +\mathscr{A}(\mathbf{a}, \lambda).$$
(A27)

This tells us that in the $\psi \to 0$ limit the quaternion $\mathbf{q}(\psi, \mathbf{a}, \lambda)$ reduces to the scalar point $-\mathbf{D}(\mathbf{a}) \mathbf{L}(\mathbf{a}, \lambda)$ of S^3 . Moreover, we have $m(\mathscr{A}) = 0$, since $m(\mathbf{L}_{\mathbf{a}}) = 0$ as we saw above. On the other hand, from the definition (A3) of $\mathbf{q}(\psi, \mathbf{a}, \lambda)$ we also have the following relation between the conjugates variables $\mathscr{A}^{\dagger}(\mathbf{a}, \lambda)$ and $\mathbf{q}^{\dagger}(\psi = 2\pi, \mathbf{a}, \lambda)$:

$$\mathbf{q}^{\dagger}(\psi = 2\pi, \mathbf{a}, \lambda) = + \{ \mathbf{D}(\mathbf{a}) \mathbf{L}(\mathbf{a}, \lambda) \}^{\dagger}$$
$$= + \mathbf{L}^{\dagger}(\mathbf{a}, \lambda) \mathbf{D}^{\dagger}(\mathbf{a})$$
$$= - \mathbf{L}^{\dagger}(\mathbf{a}, \lambda) \mathbf{D}(\mathbf{a})$$
$$= - \mathscr{A}^{\dagger}(\mathbf{a}, \lambda).$$
(A28)

This tells us that in the $\psi \to 2\pi$ limit the quaternion $\mathbf{q}^{\dagger}(\psi, \mathbf{a}, \lambda)$ reduces to the scalar point $-\mathbf{L}^{\dagger}(\mathbf{a}, \lambda)\mathbf{D}(\mathbf{a})$ of S^3 . Thus the case $\psi = 0$ does indeed correspond to the measurement events. The physical significance of the two remaining cases, namely $\psi = 2\pi$ and 4π , can be verified similarly, confirming the set of results listed in (A18):

$$\sigma(\mathscr{A}) = \pm \mathbf{D}(\mathbf{a}). \tag{A29}$$

Substituting this into Eq. (102) then immediately leads

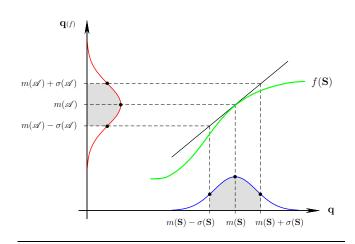


FIG. 5: Propagation of error within a parallelized 3-sphere.

to the standard scores:

$$A(\mathbf{a}, \lambda) = \frac{\pm \mathscr{A}(\mathbf{a}, \lambda) - \mathscr{A}(\mathbf{a}, \lambda)}{\sigma(\mathscr{A})}$$
$$= \frac{\pm \mathbf{D}(\mathbf{a}) \mathbf{L}(\mathbf{a}, \lambda) - 0}{\sigma(\mathscr{A})}$$
$$= \left\{ \frac{\pm \mathbf{D}(\mathbf{a})}{\sigma(\mathscr{A})} \right\} \mathbf{L}(\mathbf{a}, \lambda) = \mathbf{L}(\mathbf{a}, \lambda). \quad (A30)$$

This confirms the standard scores derived in Eq. (102).

Let us now try to understand the propagation of error within S^3 from a slightly more general perspective. To this end, let the random variable $\mathbf{q}(\psi, \mathbf{a}, \lambda) \in S^3(\lambda)$ be such that the measurement results $\mathscr{A}(\mathbf{a}, \lambda) \in [-1, +1]$ remain as before, but the bivectors $\mathbf{L}(\mathbf{a}, \lambda)$ are subject to a random process $t\lambda$ such that $\mathbf{S}(\mathbf{a}, \lambda, t) = t \mathbf{L}(\mathbf{a}, \lambda)$ with $t \in [0, 1]$. Then the mean value $m(\mathbf{S})$ and standard deviation $\sigma(\mathbf{S})$ of \mathbf{S} would be a bivector and a scalar:

$$m(\mathbf{S}) = a$$
 bivector
and $\sigma(\mathbf{S}) = a$ scalar. (A31)

If we now take the detector bivector to be $\mathbf{D}(\mathbf{a}) = I \cdot \mathbf{a}$ as before, then the measurement results can be identified as $-1 \leq \mathscr{A} = \mathbf{D} \mathbf{S} \leq +1$ so that $m(\mathscr{A}) \geq 0$. Since \mathbf{D} is a non-random bivector, errors generated within \mathscr{A} by the random process $t\lambda$ would stem entirely from the random bivector \mathbf{S} , and propagate linearly. In other words, the standard deviations within the random number \mathscr{A} due to the random process $t\lambda$ would be given by

$$\sigma(\mathscr{A}) = \mathbf{D}\,\sigma(\mathbf{S}). \tag{A32}$$

But since $\sigma(\mathbf{S})$, as we noted, is a scalar, the typical error $\sigma(\mathscr{A})$ generated within \mathscr{A} due to the random process $t\lambda$ is a bivector. The standardized variable (which must be used to compare the raw scores \mathscr{A} with other raw scores \mathscr{B}) is thus also a bivector: $A := \mathscr{A}/\sigma(\mathscr{A}) = \operatorname{scalar} \times \mathbf{S}$.

As straightforward as it is, the above conclusion may seem unusual. It is important to recall, however, that in geometric algebra both scalars and bivectors are treated on equal footing [4][5]. They both behave as real-valued c-numbers, albeit of different grades. To appreciate the consistency and naturalness of the above conclusion, let

$$\mathscr{A} = f(\mathbf{S}) = \mathbf{D}\mathbf{S} \tag{A33}$$

be a continuous function generated by the geometric product of two bivectors $\mathbf{D}(\mathbf{a})$ and $\mathbf{S}(\mathbf{a}, \lambda, t)$ as before. The natural question then is: How does a typical error in \mathbf{S} governed by the probability density (A1)—which can be represented by the 68% probability interval

$$[m(\mathbf{S}) - \sigma(\mathbf{S}), m(\mathbf{S}) + \sigma(\mathbf{S})]$$
(A34)

as shown in the Fig. 5—propagate from the random bivector **S** to the random scalar \mathscr{A} , through the function $f(\mathbf{S}) = \mathbf{D} \mathbf{S}$? To answer this question we note that the two end points of the interval (A34) represent two points, say \mathbf{q}^- and \mathbf{q}^+ , of the 3-sphere, which is a Riemannian manifold. The geometro-algebraic distance between the points \mathbf{q}^- and \mathbf{q}^+ can therefore be defined, say, as

$$d(\mathbf{q}^{-}, \mathbf{q}^{+}) = (\mathbf{q}^{-} - \mathbf{q}^{+}) \times \operatorname{sign}(\mathbf{q}^{-} - \mathbf{q}^{+}). \quad (A35)$$

Moreover, from definition (A33) of \mathscr{A} and a first-order Taylor expansion of the function $f(\mathbf{S})$ about the point $\mathbf{S} = m(\mathbf{S})$ we obtain

$$\mathscr{A} = f(m(\mathbf{S})) + \frac{\partial f}{\partial \mathbf{S}}\Big|_{\mathbf{S} = m(\mathbf{S})} (\mathbf{S} - m(\mathbf{S})) + \dots (A36)$$

- C. W. Misner, K. S. Thorne, and J. A. Wheeler, *Gravi*tation (W. H. Freeman and Company, New York, 1973).
- [2] R. Penrose, *The Road to Reality: A Complete Guide to the Laws of the Universe* (Jonathan Cape, London, 2004).
- [3] R. W. Hartung, Am. J. Phys. 47, 900 (1979).
- [4] C. Doran and A. Lasenby, Geometric Algebra for Physicists (Cambridge University Press, Cambridge, 2003).
- [5] D. Hestenes, Am. J. Phys. **71**, 104 (2003).
- [6] Y. Aharonov and L. Susskind, Phys. Rev. 158, 1237 (1967); see also H. J. Bernstein, Sci. Res. 18, 33 (1969).
- [7] S. A. Werner, R. Colella, A. W. Overhauser, and C. F. Eagen, Phys. Rev. Lett. 35, 1053 (1975).
- [8] R. Weingard and G. Smith, Synthese 50, 213 (1982).
- [9] R. Penrose and W. Rindler, Spinors and Space-Time, Vol. 1 (Cambridge University Press, Cambridge, 1987).
- [10] D. Koks, Explorations in Mathematical Physics: The Concepts Behind an Elegant Language (Springer, 2006).
- [11] Y. Choquet-Bruhat, C. DeWitt-Morette, and M. Dillard-Bleick, Analysis, Manifolds and Physics: Parts I and II, Revised Edition (North Holland, Amsterdam, 2000).
- [12] R. D'Inverno, Introducing Einstein's Relativity (Oxford University Press, Oxford, 1992).
- [13] R. Aldrovandi and J. Pereira *Teleparallel Gravity: An Introduction* (Springer, New York, 2013).
- [14] L. P. Eisenhart, Bull. Amer. Math. Soc. 39, 217 (1933).

Now it is evident that the slope $\partial f/\partial \mathbf{S} = \mathbf{D}$ of this line is a constant. Therefore the mean $m(\mathscr{A})$ and the standard deviation $\sigma(\mathscr{A})$ of the distribution of \mathscr{A} can be obtained by setting $\mathbf{S} = m(\mathbf{S})$ and $\mathbf{S} = \sigma(\mathbf{S})$:

$$m(\mathscr{A}) = f(m(\mathbf{S})) = \mathbf{D}m(\mathbf{S}) = \text{a scalar}$$
 (A37)

and
$$\sigma(\mathscr{A}) = \frac{\partial f}{\partial \mathbf{S}} \sigma(\mathbf{S}) = \mathbf{D} \sigma(\mathbf{S}) = a$$
 bivector. (A38)

The probability distribution of ${\mathscr A}$ is thus represented by the 68% interval

$$[m(\mathscr{A}) - \sigma(\mathscr{A}), \ m(\mathscr{A}) + \sigma(\mathscr{A})]. \tag{A39}$$

If we now set t = 1 and thereby assume that **S** is in fact the unit bivector **L** with a vanishing mean, then we have $m(\mathscr{A}) = 0$ and $\sigma(\mathscr{A}) = \pm \mathbf{D}$, as in equation (A29) above.

Finally, it is instructive to note that, geometrically, the propagation of error within S^3 is equivalent to a simple change in the perspective (cf. Fig. 5):

$$S^{3} \ni \underbrace{\overbrace{m(\mathbf{S})}^{\text{bivector}} \pm \overbrace{\sigma(\mathbf{S})}^{\text{scalar}}}_{\text{quaternion}} \xrightarrow{f(\mathbf{S})} \underbrace{\overbrace{m(\mathscr{A})}^{\text{scalar}} \pm \overbrace{\sigma(\mathscr{A})}^{\text{bivector}}}_{\text{quaternion}}.$$
(A40)

In particular, the probability density of the scalar \mathscr{A} over S^3 corresponding to interval (A39) is equivalent to that of the bivector **S** over S^3 corresponding to interval (A34).

- [15] M. Nakahara, Geometry, Topology and Physics (Adam Hilger, Bristol, 1990).
- [16] L. H. Ryder, J. Phys. A 13, 437 (1980).
- [17] W. F. Eberlein, Am. Math. Monthly **69**, 587 (1962); See also W. F. Eberlein, Am. Math. Monthly, **70**, 952 (1963).
- [18] J. Christian, Disproof of Bell's Theorem: Illuminating the Illusion of Entanglement (BrownWalker Press, Boca Raton, Florida, 2012).
- [19] R. Abraham and J. E. Marsden, Foundations of Mechanics (AMS Chelsea Publishing, Providence, RI, 2008).
- [20] Du Q. Huynh, J. Math. Imaging Vision 35, 155 (2009).
- [21] T. Kambe, Geometrical Theory of Dynamical Systems and Fluid Flows, 2nd Revised Edition (World Scientific Publishing Company, Singapore, 2010).
- [22] V. I. Arnold, Mathematical Methods of Classical Mechanics (Springer-Verlag, New York, 1989).
- [23] A. Peres, Quantum Theory: Concepts and Methods (Kluwer, Dordrecht, 1993), p 161.
- [24] J. W. Milnor, Topology from the Differentiable Viewpoint (Princeton University Press, Princeton, NJ, 1965).
- [25] J. L. Rodgers and W. A. Nicewander, The American Statistician 42, 59 (1988).
- [26] T. Frankel, The Geometry of Physics: An Introduction (Cambridge University Press, 1997), p 501.